

Monday, February 8, 2010 - 7:05 p.m.

Men's Basketball Contact: Aaron Leavitt Aaron.Leavitt@valpo.edu 219.464.6953 (phone) \* 219.464.5762 (jax) 1009 Union Street \* Valparaiso, IN \* 46383 nvnv.valpoathletics.com

### 2009-2010 CRUSADER SCHEDULE

DATE	OPPONENT	TIME	RESULT
Nov. 1	Indianapolis !	4 p.m.	L 88-83
Nov. 13	at Ball State	6 p.m.	L 88-78
Nov. 15	at #6/4 North Carolina	3 p.m.	L 88-77
Nov. 19	IU-South Bend	7:05 p.m.	W 78-56
Nov. 22	at #2/2 Michigan State #	11 a.m.	L 90-60
Nov. 27	at Georgia Southern #	6:30 p.m.	W 97-89
Nov. 28	vs. Troy #	2 p.m.	L 80-64
Nov. 29	vs. Arkansas-Fort Smith #	noon	W 86-74
Dec. 5	at #23/20 Butler *	6 p.m.	L 84-67
Dec. 9	at #5/5 Purdue	6 p.m.	L 86-62
Dec. 12	Toledo	2 p.m.	W 81-49
Dec. 19	Concordia (Wis.)	7:05 p.m.	W 83-57
Dec. 22	at IPFW	6 p.m.	L 75-72
Dec. 27	at Akron	1 p.m.	L 77-57
Dec. 31	Milwaukee *	7:05 p.m.	W 55-54
Jan. 2	Green Bay *	7:05 p.m.	L 64-58
Jan. 8	at Detroit *	6 p.m.	L 77-67
Jan. 10	at Wright State *	3 p.m.	L 59-57
Jan. 14	Youngstown State *	7:05 p.m.	W 70-66
Jan. 16	Cleveland State *	1 p.m.	W 78-71
Jan. 21	at UIC *	7 p.m.	W 64-58
Jan. 23	at Loyola *	3 p.m.	W 86-67
Jan. 29	at Milwaukee *	7 p.m.	L 85-82
Jan. 31	at Green Bay *	1 p.m.	W 84-79
Feb. 4	Wright State *	7:05 p.m.	L 75-71
Feb. 6	Detroit *	1 p.m.	W 74-70
Feb. 8	UIC *	7:05 p.m.	
Feb. 11	at Cleveland State *	6 p.m.	
Feb. 13	at Youngstown State *	6:05 p.m.	
Feb. 17	Loyola *	7:05 p.m.	
Feb. 20	at Bowling Green	1 p.m.	
Feb. 26	Butler *	8 p.m.	
Mar. 2-9	at Horizon League Championsh		
	All times Centra	al.	
Home ga	mes in bold and played at Ath	letics-Recreat	ion Center.

Home games in bold and played at Athletics-Recreation Center. ! - indicates exhibition game # - at Legends Classic (Campus sites/Statesboro, Ga.) \* - indicates Horizon League game

## 2009-2010 CRUSADER ROSTER

#	# Name Pos. Ht. Wt. Yr. Hometown/High School [Prev. School]								
1	Michael Rogers	G	6'6"	215	Jr.	Kingston, Jamaica/Redemption [N.Y.] Christian			
3	Hrvoje Vucic	С	7'1"	220	Fr.	Split, Croatia/Faust Vrancic			
4	Cory Johnson	F	6'7"	225	R-Jr.	Duluth, Minn./Duluth East (Iowa State)			
5	Cameron Witt	F	6'9"	215	So.	Launceston, Tasmania, Australia/Launceston			
10	10 Brandon McPherson G 6'1" 210 R-Sr. Indianapolis, Ind./Lawrence North								
11	11 Nick Shelton G 5'11" 150 So. Frankenmuth, Mich./Frankenmuth								
14	14 Howard Little G 6'3" 205 Jr. Chicago, Ill./Stoneridge [Calif.] School								
15	15 Erik Buggs G 5'10" 155 So. Memphis, Tenn./Mitchell								
20	20 Tommy Kurth G 6'1" 175 Fr. Osceola, Ind./Penn								
23	Matt Kenney	ney G 6'3" 205 Fr. Mooresville, Ind./Mooresville							
32	32 Brandon Wood G 6'2" 190 R-So. Kokomo, Ind/Kokomo (Highland C.C./Southern III.)								
33	Chris Halvorsen	F	6'8''	190	Fr.	St. Paul, Minn./Henry Sibley			
42	Milos Milosevic	F	6'7"	235	So.	Bar, Montenegro/Oakmont [Calif.] H.S. (Yuba College)			
45	Ryan Broekhoff	G	6'6''	185	Fr.	Frankston, Victoria, Australia/Australian Institute of Sport			
He	ead Coach: Homer Drew	v (Willia	m Jewell '	66) - 21	st season	at Valpo (614-411 overall; 345-289 at Valpo)			
	Associate I	Head C	Coach: B	ryce I	Drew (V	Valparaiso '98) - 5 <sup>th</sup> season			
	Assistant	Coache	es: Luke	Gore	(Bethe	l [Tenn.] '01) - 8 <sup>th</sup> season;			
						00) - 3 <sup>rd</sup> season			
	Student	Assista	ınt: <b>Jake</b>	Dieb	<b>ler</b> (Val	paraiso '09) - 1 <sup>st</sup> season			
	Graduate	Assista	nt: Dan	Hart	field (C	Freen Bay (09) - 1 <sup>st</sup> season			

**The Matchup:** Valparaiso (12-13, 7-6 Horizon) closes out a stretch of three home games in five days with a rare Monday-evening show-down against UIC (6-17, 2-11 Horizon) as the Crusaders continue their fight for an upper-division finish in league play.

Last Time Out: Valparaiso ran out to a 19-point halftime lead over Detroit Saturday afternoon in Horizon League action at the ARC, and after the Titans took over the lead in the second half, the Crusaders rallied for a 74-70 victory to move into a tie with Detroit in the league standings. The Crusaders used a stellar defensive effort in the first half to earn the large lead at the break, holding the Titans to just 7-of-36 (19.4%) shooting from the floor in the opening 20 minutes. But Detroit responded with a massive 26-4 run over the opening 8:40 of the second half to reclaim the lead before an 8-0 Crusader run gave Valpo the lead back for good. Four of Valpo's five starters finished the game in double figures, led by 18 points from Brandon Wood, who also came up with three steals. Michael Rogers scored a season-high 13 points, while Cory Johnson and Brandon McPherson each chipped in 12 points, the former also adding six rebounds and five assists.


**Series History:** UIC holds a 29-11 advantage in the all-time series over the Crusaders, but it was Valpo which came out on top in the two squads' last meeting, a 64-58 victory in Chicago on Jan. 21. The Crusaders shot just 32.1% from the field and 19% from behind the arc in that outing, but won the game thanks to solid free throw shooting, rebounding and defense. Wood led four Crusaders in double figures with 16 points, while Howard Little matched his highest-scoring output of the season to that point with 14 points off the bench to go with four rebounds and three steals.

**Following the Crusaders:** Monday's game can be seen throughout Chicagoland on Lakeshore Public Television, with Dick Harlan and Joe Arredondo on the call. As always, it can also be heard live on the Valpo Sports Radio Network (WAKE, 1500 AM, Valparaiso; WEFM, 95.9 FM, Michigan City; WLPR, 89.1 FM, Lowell). Veteran broadcaster Todd Ickow returns for his 19th season on play-by-play for the Crusaders, while Valpo alumnus Andy Viano will handle the color commentary. The game can also be seen live online on the Horizon League Network. Links for the VSRN audio and HLN Video, as well as live statistics, can be found at www.valpoathletics.com.

### SPORTS MEDIA RELATIONS

Requests to cover home games should be made through Aaron Leavitt, Associate Director of Sports Media Relations, by contacting 219-464-6953. Seating is available courtside at the ARC for working media. Media guides, game notes and statistics from both schools will be available to working media.

During the week, all player and coach interview requests should be directed to Aaron Leavitt. Media planning to attend practice should call ahead to Leavitt to confirm practice time. Game-day interviews prior to the match are not permitted. Coach Drew and requested players, as well as requested visiting personnel, will be available following the game.



Monday, February 8, 2010 - 7:05 p.m. Men's Basketball Contact: Aaron Leavitt

Aaron.Leavitt@valpo.edu 219.464.6953 (phone) \* 219.464.5762 (fax) 1009 Union Street \* Valparaiso, IN \* 46383 nnnv.ralpoathletics.com

HORIZON LEAGUE STANDINGS (as of Feb. 7)

	(as (	51100.7)
TEAM	HL	OVR
Butler	13-0	20-4
Cleveland State	8-4	12-12
Green Bay	8-5	16-9
Wright State	8-5	15-9
Detroit	7-6	14-10
Valparaiso	7-6	12-13
Milwaukee	5-7	13-11
Loyola	4-9	13-10
UIC	2-11	6-17
Youngstown State	2-11	8-15

#### SCHEDULE

Monday, February 8 Chicago State at Detroit, 6 p.m. \*Loyola at Butler, 6 p.m. \*UIC at Valparaiso, 7:05 p.m.

Thursday, February 11 \*Butler at Youngstown State, 6 p.m. \*Green Bay at Detroit, 6 p.m. \*Milwaukee at Wright State, 6 p.m. \*Valparaiso at Cleveland State, 6 p.m.

Saturday, February 13 \*Butler at Cleveland State, 1 p.m. \*Milwaukee at Detroit, 3 p.m. \*Green Bay at Wright State, 6 p.m. \*Valparaiso at Youngstown State, 6 p.m. \*UIC at Loyola, 7 p.m.

Monday, February 15 \*Youngstown State at Milwaukee, 7 p.m.

**Tuesday, February 16** \*Cleveland State at Green Bay, 7 p.m. League Play = Close Games: Valparaiso's non-league slate this year featured just two single-digit decisions in 12 games, but once the Crusaders got to league play, the script flipped 180 degrees. Through 13 league contests, Valpo has faced single-digit games ten times already, including each of the last four outings. This league season has been similar in nature for the Crusaders to the 2007-2008 league campaign, Valpo's first season as a Horizon League member, when 14 of its 18 games were decided by nine or fewer points. HORIZON LEAGUE STATISTICS (as of Feb. 7) SCORING PPC 1. Brandon Wood - Valpo 18.6 2. Norris Cole - CSU 16.2 3. Rahmon Fletcher - UWGB 16.2

A New Level of Drama: Of the ten single-digit games the Crusaders have contested in league play, seven of those games have been within one possession in the final 15 seconds. And if it seems that recently the games have been more nailbiting than usual, it's because each of the last four games (@UWM, @GB, WSU, UDM) are included among the aforementioned seven.

**Still Putting Up Points:** Despite struggling to hit shots from behind the 3-point over the last two games (11-of-47, 23.4%), the Crusaders still surpassed 70 points against both Wright State and Detroit thanks to solid shooting inside the arc and from the free throw line. Valpo, which boasts the top scoring offense in the Horizon League at 72.3 PPG, has now scored 70 or more points in each of its last five games after reaching the plateau just twice in its first eight league games.

**Back on Track at Home:** With three of its final five league games at home, the Crusaders have a chance to move up the league standings thanks to their homecourt advantage, one of the most pronounced in the Horizon League. Valpo rebounded from a Thursday home loss to defeat Detroit on Saturday, improving its record to 7-2 at the ARC this year and 177-39 (.819) over the past 17 seasons. In addition, the Crusaders secured their 18th consecutive season above .500 at home with the victory over the Titans.

**Rare Road Success:** For the first time since Jan. 2006, Valparaiso found itself playing four consecutive true road games Jan. 21-31. But despite being away from home, the Crusaders excelled, winning three games and coming two seconds away from overtime in the other. It was the first time in Valpo's D-I history it has won three games in a road trip of four or more consecutive true road games, and the first time since Feb. 2003 it won three true road games in a single road trip.

HURIZUN LEAG	
STATISTICS (as of Fe	b. 7)
<ol> <li>SCORING</li> <li>Brandon Wood - Valpo</li> <li>Norris Cole - CSU</li> <li>Rahmon Fletcher - UWGB</li> <li>Gordon Hayward - Butler</li> <li>Cory Johnson - Valpo</li> </ol>	<b>PPG</b> 18.6 16.2 16.2 16.0 <b>15.6</b>
<ul> <li>REBOUNDING</li> <li>Andy Polka - Loyola</li> <li>Eli Holman - Detroit</li> <li>Randy Berry - UWGB</li> <li>Gordon Hayward - Butler</li> <li>Jeremy Buttell - UIC</li> </ul>	<b>RPG</b> 8.9 8.4 7.9 7.8 7.1
<ol> <li>ASSISTS</li> <li>Spencer Stewart - UIC</li> <li>Courtney Stanley - Loyola</li> <li>Bryquis Perine - UWGB</li> <li>Ricky Franklin - UWM</li> <li>Norris Cole - CSU</li> </ol>	APG 5.9 4.7 4.3 3.9 3.9
<ul> <li>FIELD GOAL PCT.</li> <li>1. Eli Holman - Detroit</li> <li>2. Cory Johnson - Valpo</li> <li>3. Willie Veasley - Butler</li> <li>4. Matt Howard - Butler</li> <li>5. Gordon Hayward - Butler</li> </ul>	FG% .614 .576 .521 .491 .479
<ul> <li>THREE-POINT PCT.</li> <li>Geoff McCammon - Loyola</li> <li><i>Brandon McPherson - Valpo</i></li> <li>Jeremy Montgomery - CSU</li> <li>Seth Evans - UWGB</li> <li>Marcus Thomas - Loyola</li> </ul>	<b>3PT%</b> .457 <b>.455</b> .440 .435 .429
<ul> <li>FREE THROW PCT.</li> <li>1. Troy Tabler - WSU</li> <li>2. Jeremy Montgomery - CSU</li> <li>3. Robo Kreps - UIC</li> <li>4. Brandon McPherson - Valpo</li> <li>5. Gordon Hayward - Butler</li> </ul>	<b>FT%</b> .906 .859 .857 <b>.855</b> .838


**Tri-Captains:** Head coach Homer Drew has appointed a trio of Crusaders to serve as captains for the 2009-2010 season. Fifth-year senior Brandon McPherson, redshirt-junior Cory Johnson and junior Howard Little will represent the Crusaders in that capacity this year. For McPherson, it is the fourth straight season he has been tabbed a captain.

**Tough Start:** With the Crusaders just one win shy of hitting the .500 mark for the first time this year, it's worth noting the struggles Valpo faced early on this season. The Crusaders took on four teams ranked in the nation's top-25 at the time of the game, all on the road, within the first nine games of the season, part of a stretch that saw Valpo play 10 of its first 13 games away from home. In addition, Valpo came into the year with the second-least experienced team in the league (based on Ken Pomeroy's Experience statistic) and features three freshmen and two sophomores within the regular rotation.

# HEAD COACH HOMER DREW

Dr. Homer Drew has built a championship legacy at Valpo and developed a program considered by many to be among the best at the NCAA Division I mid-major level. One of the longest-tenured head coaches in the country, the 2009-2010 season marks the seventh season in Drew's second stint at the helm of the Crusader program, and 21st season at Valpo overall.

Drew ranks seventh among active Division I head coaches in career victories with 602 wins; a number which places him 32nd all-time among coaches with at least 10 years of Division I coaching experience. Drew surpassed the 600-win milestone for his career during the 2008-09 campaign with a 71-47 victory over Loyola on Feb. 13, 2009. He also coached his 1,000th game overall as a head coach in Valpo's Horizon League Championship matchup with Wright State last year.



#### **CRUSADER GAME NOTES** UIC at Valparaiso Monday, February 8, 2010 - 7:05 p.m.

Men's Basketball Contact: Aaron Leavitt Aaron.Leavitt@valpo.edu 219.464.6953 (phone) \* 219.464.5762 (jax) 1009 Union Street \* Valparaiso, IN \* 46383 nvnv.valpoathletics.com

### CRUSADER ALL-TIME LEADERS POINTS

NAME	YEARS	POINTS
Bryce Drew	1994-98	2,142
Tracy Gipson	1989-93	1,785
Dan Oppland	2002-06	1,780
Lubos Barton	1998-02	1,675
Raitis Grafs	1999-03	1,621
Bruce Lindner	1967-70	1,539
Dick Jones	1965-68	1,520
Harry Bell	1984-88	1,508
David Redmon	1992-95	1,470
Jim Ford	1985-89	1,436
John Wolfenberg	1970-73	1,430
Jeff Simmons	1978-82	1,395
Mike Jones	1986-90	1,378
Milo Stovall	1998-02	1,345
Chuck Kriston	1960-63	1,287
Darryl Ashby	1974-78	1,247
Lance Barker	1991-95	1,196
Scott Anselm	1985-89	1,195
Vern Curtis	1964-67	1,190
Urule Igbavboa	2005-09	1,182
	Bryce Drew Tracy Gipson Dan Oppland Lubos Barton Raitis Grafs Bruce Lindner Dick Jones Harry Bell David Redmon Jim Ford John Wolfenberg Jeff Simmons Mike Jones Milo Stovall Chuck Kriston Darryl Ashby Lance Barker Scott Anselm Vern Curtis	Bryce Drew         1994-98           Tracy Gipson         1989-93           Dan Oppland         2002-06           Lubos Barton         1998-02           Raitis Grafs         1999-03           Bruce Lindner         1967-70           Dick Jones         1965-68           Harry Bell         1984-88           David Redmon         1992-95           Jim Ford         1985-89           John Wolfenberg         1970-73           Jeff Simmons         1978-82           Mike Jones         1986-90           Milo Stovall         1998-02           Chuck Kriston         1906-03           Darryl Ashby         1974-78           Lance Barker         1991-95           Scott Anselm         1985-89           Vern Curtis         1964-67

# REBOUNDS

	NAME	YEARS	BOARD
1.	Chris Ensminger	1992-96	910
2.	Raitis Grafs	1999-03	841
3.	Dan Oppland	2002-06	782
4.	Lubos Barton	1998-02	753
5.	Urule Igbavboa	2005-09	706
6.	Joaquim Gomes	2000-04	704
7.	John Wolfenberg	1970-73	702
8.	Jeff Simmons	1978-82	681
9.	Darryl Ashby	1974-78	662
10.	Harry Bell	1984-88	647
11.	Jim Ford	1985-89	641
12.	Ken Rakow	1964-67	622
13.	Wally Schultz	1970-73	584
14.	Bill Jenkins	1994-98	574
15.	Zoran Viskovic	1996-99	551
16.	Joel Oberman	1971-75	546
	Jon Robisch	1961-64	546
18.	Jim Stueve	1982-86	545
19.	Donald Bielke	1951-53	521
	Max Kipfer	1975-79	521
	STE	ALS	
	NAME	YEARS	STEALS
1.	Lubos Barton	1998-02	190
2.	Bryce Drew	1994-98	186
3.	Ali Berdiel	2001-06	176
4.	Scott Anselm	1985-89	174
5.	Milo Stovall	1998-02	165
6.	John McIlvain	1980-84	157
7.	Jamie Sykes	1993-98	150
8.	Raitis Grafs	1999-03	142
9.	Tracy Gipson	1989-93	138
10.	Jake Diebler	2005-09	130

Wood Leads the Way: Redshirt sophomore guard Brandon Wood has proven to be among the most prolific scorers the Crusaders have seen in their D-I history, scoring 30 or more points twice already to join Bryce Drew and Dan Oppland as the only players in the last 15 years to score 30 multiple times in a career, including a Valpo D-I record 39 at Georgia Southern earlier this year. Wood, who currently paces the Horizon League with 18.6 points/game and also ranks among the league's best in 3-point and free throw shooting, also has reached at least 20 points on eight other occasions. Most recently, Wood led the Crusaders in scoring for the 15th time this year, posting 18 points in Valpo's win over Detroit.

**McPherson Back on Track:** Fifth-year senior guard Brandon McPherson became the 29th player in Crusader basketball history to reach the 1,000 point milestone with a leaner from the baseline midway through the first half in the victory over Cleveland State Jan. 16. After failing to reach double figures in the seven-game stretch from Concordia through Wright State, McPherson has hit double figures in each of the last eight games, including a pair of 20+ point games in wins over YSU and CSU. The senior is moving up a bunch of Valpo career charts, most notably the career games played list, where he moved into a tie for ninth place with Dan Oppland last time out with 122 games playd. McPherson is just five games shy of matching and six games away from breaking Raitis Grafs' program record for games played in a career.

Johnson Showcases His Versatility: Redshirt junior forward Cory Johnson has made himself known as one of the league's premier post threats, one of just three league players that rank in the top-ten in both scoring and rebounding. But Johnson has stepped out behind the arc over the last month and showcased his shooting ability, as after going 0-of-4 over the season's first 15 games from downtown, he is 14-of-23 from deep over the last 11 contests. None of his triples were bigger than his third one on Jan. 31 at Green Bay, which gave Valpo the lead for good in the win and capped a 20-point day. Last time out, Johnson matched his career high with five assists while also posting 12 points and six rebounds in Valpo's win over Detroit.

**Broekhoff Grabs Boards:** Freshman Ryan Broekhoff has struggled with his shot over the last two games, hitting just 1of-11 from 3-point range, but has more than made up for it with his effort on the boards. The player they call 'Rowdy' set a new career best with 13 rebounds Thursday against Wright St., and followed with 11 more caroms last time out versus Detroit. Over the last seven games, the freshman is pacing the Crusader effort on the boards with 7.6 rebounds/game.

**Rogers Steps Up:** Junior Michael Rogers had scored just ten points combined over Valpo's last four games and was held scoreless for the first 19+ minutes against Detroit Saturday. But after being on the receiving end of an alley-oop in the final minute of the first half, Rogers exploded in the second half, hitting big shot after big shot to end the game with a season-best 13 points. The junior has quietly been one of the league's best shooters from behind the arc in league play, ranking sixth at 42.9%.

Quickly: Johnson ranks 13th nationally in field goal pct. (.576) ... freshman Matt Kenney registered a Valpo season-best four blocked shots Saturday ... the Crusaders matched a season high with six rejections while Detroit, which entered the game as the league's best shotblocking team, did not block a shot ... each of the nine players who took the court Saturday for Valpo scored at least two points.

CRUSADER
ALL-TIME LEADERS
ASSISTS
ASSISTS


	NAME	YEARS	ASTS
1.	Bryce Drew	1994-98	626
2.	John McIlvain	1980-84	582
3.	Ali Berdiel	2001-06	507
4.	Jarryd Loyd	2004-08	405
5.	Todd Smith	1985-89	368
6.	Scott Anselm	1985-89	360
	Lubos Barton	1998-02	360
8.	Jamie Sykes	1993-98	359
9.	Rob Cavanaugh	1990-94	329
10.	Tracy Gipson	1989-93	316
11.	Milo Stovall	1998-02	295
12.	Jared Nuness	1997-02	290
13.	Tim Hostetler	1974-78	284
14.	Brandon McPherson	2005-pres.	283
15.	Greg Tonagel	1998-04	280
16.	Ron Howard	2003-06	247
17.	Jake Diebler	2005-09	225
18.	Mike Jones	1986-90	217
19.	Darryl Ashby	1974-78	201
20.	Randy Okrzesik	1980-82	200

# FIELD GOAL PCT.

	NAME	YEARS	FG%
1.	Zoran Viskovic	1996-99	59.5%
2.	Ivan Vujic	1998-00	56.3%
3.	Raitis Grafs	1999-03	55.7%
4.	Urule Igbavboa	2005-pres.	53.6%
5.	Chris Ensminger	1992-96	52.3%
6.	Morris Smith*	1979-81	52.2%
7.	Dan Oppland	2002-06	51.7%
8.	Jeff Simmons	1978-82	51.5%
9.	Bill Jenkins	1994-98	50.4%
10.	Anthony Allison	1994-96	50.1%
	Minimum 500 j	field goal attempt.	s
*.	- Failed to meet min. a	ttempts require	ment, bu

retains position when given minimum

Τ	HREE-PC	)INT F	PCT.
	NAME	YEARS	3PT%
1.	Samuel Haanpää	2006-08	44.5%
2.	Bryce Drew	1994-98	43.5%
	Shawn Huff	2004-08	43.5%
4.	Lance Barker	1991-95	42.8%
5.	Seth Colclasure	2002-06	42.6%
6.	Rob Cavanaugh	1990-94	42.3%
7.	Brandon McPherson	2005-pres.	42.2%
8.	Casey Schmidt	1992-94	41.0%
9.	Mike Jones	1986-90	40.9%
10.	Scott Anselm	1985-89	39.1%
	Minimum 150	career attempts	



### Monday, February 8, 2010 - 7:05 p.m.

Men's Basketball Contact: Aaron Leavitt Aaron.Leavitt@valpo.edu 219.464.6953 (phone) \* 219.464.5762 (fax) 1009 Union Street \* Valparaiso, IN \* 46383

www.valpoathletics.com

<b>TEAM COI</b>	MPAF	RISON
	VALPO	UIC
Record	12-13	6-17
Points Scored	72.3	59.8
Points Allowed	72.7	68.3
First Half Pts.	34.0	28.1
Second Half Pts.	38.3	31.7
FG%	46.7%	37.6%
Opp. FG%	44.6%	43.6%
3-pt. %	37.8%	27.5%
Opp. 3-pt. %	36.8%	34.2%
Free Throw %	71.3%	71.4%
Total Rebounds	32.7	32.5
Offensive Rebs.	10.4	10.9
Reb. Margin	-0.6	-6.9
Assists	14.9	10.2
Turnovers	14.0	13.1
TO Forced	13.3	15.0
Steals	7.0	6.8
Blocks	2.4	2.4
Fouls	19.8	18.4
Home Attendance	2,708	3,601

OPPONENT	DATE	SCORE	W/L	FG-FGA	РСТ	3FG-FGA	DCT	FT-FTA	РСТ	REB	ASST	то
at Ball State	11/13	88-78	w/L L	27-63	.429	7-22	.318	17-24	.708	29	18	9
at #6/4 UNC	$\frac{11}{15}$	88-77	L	27-03	.433	12-27	.444	7-10	.700	23	10	9
IU-South Bend	11/19	78-56	w	26-51	.510	7-19	.368	19-29	.655	38	13	19
at #2/2 Mich. St.	11/22	90-60	Ľ	21-64	.328	4-23	.174	14-21	.667	31	12	9
at Georgia Southern		97-89	W	31-55	.564	9-17	.529	26-32	.813	34	23	19
vs. Troy	11/28	80-64	Ľ	23-60	.383	9-27	.333	9-13	.692	31	16	14
vs. ArkFort Smith	,	86-74	W	35-60	.583	8-17	.471	8-14	.571	34	24	11
at #23/20 Butler *	12/5	84-67	Ľ	24-45	.533	7-15	.467	12-15	.800	20	14	15
at #5/5 Purdue	12/9	86-62	L	19-45	.422	5-18	.278	19-24	.792	28	9	18
Toledo	12/12	81-49	W	31-59	.525	12-23	.522	7-13	.538	34	18	9
Concordia	12/19	83-57	W	33-62	.532	8-19	.421	9-15	.600	45	27	19
at IPFW	12/22	75-72	L	25-50	.500	5-17	.294	17-27	.630	36	9	18
at Akron	12/27	77-57	L	18-40	.450	6-16	.375	15-21	.714	22	5	18
Milwaukee *	12/31	55-54	W	20-51	.392	7-15	.467	8-10	.800	31	10	15
Green Bay *	1/2	64-58	L	18-48	.375	4-17	.235	18-23	.783	31	10	13
at Detroit *	1/8	77-67	L	26-51	.510	7-15	.467	8-11	.727	26	14	17
at Wright St. *	1/10	59-57	L	22-45	.489	9-18	.500	4-7	.571	31	15	19
Youngstown St. *	1/14	70-66	W	25-58	.431	8-18	.444	12-16	.750	35	12	10
Cleveland St. *	1/16	78-71	W	29-51	.569	8-20	.400	12-22	.545	34	20	16
at UIC *	1/21	64-58	W	17-53	.321	4-21	.190	26-34	.765	41	10	14
at Loyola *	1/23	86-67	W	31-60	.517	11-21	.524	13-15	.867	43	19	11
at Milwaukee *	1/29	85-82	L	29-61	.475	12-31	.387	12-20	.600	38	18	8
at Green Bay *	1/31	84-79	W	27-46	.587	11-22	.500	19-25	.760	24	20	12
Wright St. *	2/4	75-71	L	22-53	.415	4-22	.182	23-32	.719	40	10	11
Detroit *	2/6	74-70	W	24-54	.444	7-25	.280	19-22	.864	38	13	17

### 2009-10 TEAM MILESTONES


2009-10 IEAW	WILESI UNES
Most points	97, at Georgia Southern
Fewest points	55, Milwaukee
Most points allowed	90, at Michigan St.
Fewest points allowed	49, Toledo
Highest FG percentage	.587, at Green Bay
Lowest FG percentage	.321, at UIC
Highest opponent FG percentage	.578, at Ball St.
Lowest opponent FG percentage	.310, Concordia
Most three-pointers made	12, three times
Most three-pointers attempted	31, at Milwaukee
Most three-point makes allowed	13, at Milwaukee
Fewest three-point makes allowed	1, Toledo
Most free throws made	26, twice
Most free throws attempted	34, at UIC
Most free throw makes allowed	32, at Ball St.
Fewest free throw makes allowed	7, Milwaukee
Most rebounds	45, Concordia
Most offensive rebounds	19, at UIC
Fewest rebounds	20, at Butler
Most rebounds allowed	45, at Michigan St.
Fewest rebounds allowed	21, at Butler
Most assists	27, Concordia
Fewest assists	5, at Akron
Most turnovers	19, four times
Fewest turnovers	8, at Milwaukee
Most turnovers forced	20, at Georgia Southern
Fewest opponent turnovers	9, five times
Most fouls	30, at Ball St.
Fewest fouls	12, Cleveland St.

# 2009-10 INDIVIDUAL MILESTONES

Most points, game	39, Wood at Georgia Southern
Most points, half	21, twice (M.R. Wood at GB [2nd])
Highest FG% (min. 5 att.)	.800, twice (M.R. Johnson at GB)
Highest 3PT% (min. 3 att.)	1.000, Johnson at Detroit
Highest FT% (min. 4 att.)	1.000, 14 times (M.R. Johnson/Wood UDM)
Most rebounds	14, Little at Loyola
Most assists	7, Kenney vs. ArkFort Smith
Most turnovers	7, Johnson at IPFW
Most steals	5, Johnson at Purdue
Most blocks	4, Kenney Detroit
Most minutes played	37. twice (M.R. Johnson at Detroit)

## VALPO'S RECORD WHEN...

Shooting better than opp.	10-3
Shooting worse than opp.	2-9
Leading at halftime	10-2
Trailing at halftime	2-11
Outrebounding opp.	6-2
Outrebounded by opp.	6-11
Scoring 75+ points	8-3
Scoring 70-74 points	2-2
Scoring 60-69 points	1-5
Scoring less than 60	1-3
Committing more TOs	8-9
Committing fewer TOs	4-4
Game decided by 5 or less pts.	4-4
Game decided by 6-10 pts.	3-3
Game decided by 11-15 pts.	1-1
Game decided by 15+ pts.	4-5
Making more threes than opp.	6-6



#### Monday, February 8, 2010 - 7:05 p.m.

Men's Basketball Contact: Aaron Leavitt Aaron.Leavitt@valpo.edu 219.464.6953 (phone) \* 219.464.5762 (jax) 1009 Union Street \* Valparaiso, IN \* 46383 nvnv.valpoathletics.com



# #1 MICHAEL ROGERS

### Guard \* Junior \* 6'6" Kingston, Jamaica/ Redemption [N.Y.] Christian

- Has appeared in all 25 games this season, making 15 starts

- Ranks sixth in HL-only action (.429) in 3-point percentage

- Scored season-high 13 points and made a number of big plays down the stretch last time out in win over Detroit

- Posted 11 points, including a pair of 3-pointers, and four rebounds in win  $1/21\ at\ UIC$ 

- Surpassed 500-point milestone for his career with a quartet of 3-pointers 1/10 at Wright St., matching season high with 12 points

- Came off bench with 11 points, five rebounds and season-high three assists 12/19 vs. Concordia

- Connected on three trifectas en route to 12 points 12/5 at #23/20 Butler

- Matched career best with four free throws made 11/27 at Georgia Southern



#4 CORY JOHNSON

### Forward \* Sr./Jr. \* 6'7" Duluth, Minn/Duluth East [lowa State]

Only Crusader to start all 25 games this year
Ranks among league's best in scoring (5th, 15.6), rebounding (7th, 6.0) and field goal pct. (2nd, .576), ranking 13th nationally in the latter category
Has connected at a league-best .609 (14-of-23) clip

- Has connected at a league-best 1009 (14-01-25) clip from 3PT after going 0-for-4 from deep out of league
- Has scored in double figures 22 times, including 20 or more points on seven occasions

- Paced Crusaders in rebounding in 12 games

- Scored 20 points on 8-of-10 shooting and hit goahead 3-pointer 1/31 at Green Bay

- Hit first three 3-pointers of season in 10-of-16 effort en route to career-best 31 points 1/8 at Detroit

- Scored 26 points 11/29 vs. Arkansas-Fort Smith

- Recorded double-double with 16 points and 12 rebounds 11/19 against IU-South Bend

at Ball St. at #6/4 UNC IU-South Bend at #2/2 MSU at Ga. Southern vs. Troy vs. ArkFort Smith at #23/20 Butler at #5/5 Purdue Toledo Concordia (Wis.) at IPFW at Akron Milwaukee Green Bay at Detroit at Wright St. Youngstown St. Cleveland St. at Loyola at Milwaukee	12/5 12/9 12/12	GS * * * * * * * * * * * * * * * * * * *	Min 12 20 20 22 14 10 14 25 16 15 21 10 15 34 28 22 20 20 20 51 4 28	$\begin{array}{c} \textbf{FG-FGA}\\ 2-3\\ 0-3\\ 1-5\\ 2-7\\ 1-2\\ 0-2\\ 4-4\\ 4-6\\ 3-6\\ 3-6\\ 3-6\\ 4-8\\ 1-1\\ 0-2\\ 4-10\\ 1-4\\ 2-6\\ 4-7\\ 2-7\\ 0-3\\ 4-7\\ 2-5\\ 0-2\\ 0-1\\ 5-8 \end{array}$	<b>3FG-FGA</b> 0-0 0-3 1-4 0-4 1-1 0-2 1-1 3-4 1-3 3-4 2-4 0-1 0-1 0-2 1-3 1-2 4-6 0-1 0-1 2-3 1-2 1-4 0-1 0-1 2-3 1-2 1-4 0-2 5	<b>FT-FTA</b> 2-2 0-0 1-2 0-0 4-4 0-0 0-0 1-2 0-0 0-0 1-2 0-0 0-0 1-2 0-0 0-0 0-0 0-0 1-2 1-2 0-0 0-0 0-0 0-0 1-2 1-2 0-0 0-0 1-2 0-0 0-0 1-2 0-0 0-0 1-2 0-0 0-0 1-2 0-0 0-0 1-2 0-0 0-0 0-0 1-2 0-0 0-0 1-2 0-0 0-0 1-2 0-0 0-0 1-2 0-0 0-0 1-2 0-0 0-0 1-2 0-0 0-0 0-0 1-2 0-0 0-0 0-0 0-0 0-0 1-2 0-0 0-0 0-0 0-0 1-2 0-0 0-0 0-0 1-2 0-0 0-0 0-0 0-0 1-2 0-0 0-0 0-0 0-0 0-0 0-0 0-0 0-0 0-0 0	O-D 0-2 0-1 2-4 3-1 0-0 0-1 1-1 2-3 1-0 0-1 1-2 2-1 1-0 0-1 1-2 1-0 4-2 2-1 1-3 1-0 4 0-1 1-2 2-1 1-3 1-0-2	<b>REB</b> 2 1 6 4 1 0 1 2 2 3 5 1 1 2 1 3 1 6 3 4 2 4 1 2 2	<b>PF</b> 0 1 0 1 0 0 1 2 3 0 2 4 2 2 3 3 1 1 0 2 4 3 1 0 3	<b>A</b> 1 2 0 1 0 0 1 2 1 1 3 0 1 1 1 1 0 0 1 0 1 0 1 0 1 0 1 0	<b>TO</b> 0 0 2 2 2 1 1 1 2 0 2 1 1 3 1 3 3 0 3 0 1 0 0 0 3	Blk 0 0 0 0 0 0 0 0 0 0 0 0 0 0 0 0 0 0 0	<b>Stl</b> 1 2 0 0 1 3 0 0 0 1 1 0 0 1 0 0 1 0 0 1 0 0 1 0 0 1 0 0 1 0 0 1 0 0 1 0 0 0 1 0	<b>Pts</b> 6 0 4 4 7 0 9 12 7 9 11 2 1 8 3 5 12 4 1 11 5 5 0 0 13
2009-2010 Pct./Per Game		25-15	497 19.9	51-119 .429	24-62 .387	13-21 .619	22-38	60 2.4	39	19 0.8	32	4	13	139 5.6
CAREER Pct./Per Game		87-50	1838 21.1	209-476 .439	71-214 .332	59-92 .641	98-213	311 3.6	126	75 0.9	114	11	56	548 6.3


	Season Highs
Points	13, Detroit (2/6/10)
Rebounds	6, twice (M.R. 1/14/10)
Assists	3, Concordia (12/19/09)
FG Made	5, Detroit (2/6/10)
3Pt Made	4, at Wright St. (1/10/10)
FT Made 4	, at Georgia Southern (11/27/09)

	Career Highs
Points	23, Marian (11/15/08)
Rebounds	15, Wright St. (1/10/09)
Assists	6, Green Bay (1/24/09)
FG Made	11, Marian (11/15/08)
3Pt Made	5, Wright St. (3/1/08)
FT Made	4, four times (M.R. 11/27/09)

Concordia (Wis.) at IPFW at Akron Milwaukee Green Bay at Detroit at Wright St. Youngstown St. Cleveland St. at UIC at Loyola at Milwaukee at Green Bay	12/5 12/9 12/12 12/22 12/27 12/31 1/2 1/8 1/10 1/14 1/16 1/21 1/23 1/29 1/31	GS * * * * * * * * * * * * * * * * * * *	35 29 34 30 16 23 34 27 26 21 34 27 29 28 37 33 33 32 26 30 32	FG-FGA 9-14 3-11 6-9 6-14 4-9 4-10 12-16 6-8 3-7 7-10 9-13 7-9 4-6 2-8 3-6 10-16 7-9 4-7 2-5 4-10 10-16 7-9 4-7 2-5 4-10 8-11 8-10 8-11 4-7 2-5 4-10 8-11 4-7 2-5 4-10 8-11 4-7 2-5 4-10 10-14 7-9 4-10 10-14 7-9 4-10 10-14 7-9 4-10 10-14 7-9 4-10 10-14 7-9 4-10 10-14 7-9 4-10 10-14 7-9 4-10 10-14 7-9 4-10 10-14 7-9 4-10 10-14 7-9 4-10 10-14 7-9 4-10 10-14 7-9 4-10 10-14 7-9 4-10 10-14 7-9 4-10 10-14 7-9 4-10 10-14 7-9 4-10 10-16 7-9 4-10 10-16 7-9 4-10 10-16 7-9 4-10 7-9 7-9 4-10 7-9 4-10 7-9 4-10 10-16 7-9 4-10 8-10 7-9 4-10 7-9 4-10 8-10 8-10 7-9 4-10 8-10 8-10 8-10 7-9 4-10 8-10 8-10 8-10 8-10 8-10 8-10 8-10 8	<b>3FG-FGA</b> 0-1 0-0 0-0 0-0 0-0 0-0 0-0 0-0 0-0 0-0	$\begin{array}{c} 3.8\\ 1.1\\ 4.9\\ 6.7\\ 3.4\\ 2.5\\ 5.5\\ 5.6\\ 1.3\\ 2.2\\ 8.13\\ 3.4\\ 1.2\\ 8.9\\ 0\\ 1.3\\ 1.2\\ 5.6\\ 3.3\\ 3.6\\ 1.2\end{array}$	<b>O-D</b> 4-5-2 4-5-2 4-1-1-2 3-5-5-5 4-1-2 3-5-5-4 2-2-2 3-5-5-2 2-2-2 6-5-2-2 3-1-6 6-6-2-2 4-1-2 3-1-6-6-2 3-1-1-6-6-2 3-1-1-6-6-2 3-1-1-6-6-2 3-1-1-6-6-2-3-1-6-6-2-3-1-2-2-3-1-6-6-2-3-1-2-2-3-1-2-2-3-1-2-2-3-1-2-2-2-2-2	<b>REB</b> 9 5 12 2 5 8 9 5 4 9 5 8 2 5 3 5 9 6 7 12 4 7 2 0	<b>PF</b> 24215124410423522132144	<b>A</b> 0 4 1 1 2 0 2 2 2 1 1 0 0 0 0 2 1 2 0 4 5 1 3 0	<b>TO</b> 2 3 1 2 2 1 3 2 2 0 2 7 3 2 3 1 5 3 2 6 1 2 3 1	Bik 0 2 0 0 1 3 0 0 1 2 0 0 1 1 2 0 0 0 1 1 2 0 0 1 1 2 0 0 1 2 0 0 1 2 0 0 1 2 0 0 0 1 2 0 0 0 1 2 0 0 0 1 1 3 0 0 0 1 1 1 1 1 1 1 1 1 1 1	<b>Stl</b> 3 1 2 0 0 0 0 5 3 2 1 1 2 0 1 1 1 1 0 1 0 0	Pts 21 7 166 14 11 20 22 11 5 14 31 7 0 22 11 5 14 31 7 0 22 20 20 20 20 20 20 20 20 20 20 20 2
		* * *					1-1 0-2 1-5	2 2 6	4 4 5	3 0 5		1 0 0	0 0 1	
2009-2010 Pct./Per Game		25-25	733 29.3	140-243 .576	14-27 .519	95-139 .683	58-93	151 6.0	68	39 1.6	61	17	27	389 15.6

	Season Highs
Points	31, at Detroit (1/8/10)
Rebounds	12, twice (M.R. 1/21/10)
Assists	5, twice (M.R. 2/6/10)
FG Made	12, vs. ArkFort Smith (11/29/09)
3Pt Made	3, twice (M.R. 1/31/10)
FT Made	8, three times (M.R. 1/8/10)

Career	Highs (at Valpo)
Points	31, at Detroit (1/8/10)
Rebounds	12, twice (M.R. 1/21/10)
Assists	5, twice (M.R. 2/6/10)
FG Made 12, v	s. ArkFort Smith (11/29/09)
3Pt Made	3, twice (M.R. 1/31/10)
FT Made	8, three times (M.R. 1/8/10)



### Monday, February 8, 2010 - 7:05 p.m.

Men's Basketball Contact: Aaron Leavitt Aaron.Leavitt@valpo.edu 219.464.6953 (phone) \* 219.464.5762 (jax) 1009 Union Street \* Valparaiso, IN \* 46383 nvnv.valpoathletics.com



# #5 CAMERON WITT

### Forward \* Sophomore \* 6'9" Launceston, Tasmania, Australia/Launceston

- Has appeared in 23 of Valpo's 25 games this year - Scored six points and grabbed three rebounds last time out in win over Detroit


- Integral part of Crusader win 1/23 at Loyola, scoring five points and grabbing a season-best six rebounds in 14 minutes

- Played key 11 minutes in first half 12/31 against Milwaukee, tying for team-high honors with five rebounds

- Posted season-best six points 11/28 vs. Troy

- Saw a season-high 19 minutes of action 11/15 at #6/4 North Carolina

- Matched career best with four assists against the Tar Heels



# #10 BRANDON McPHERSON

### Guard \* 5th/Sr. \* 6'1" Indianapolis, Ind./ Lawrence North

- Has appeared in all 25 games this year, making 19 starts, and has 122 career games played, tied for ninth all-time at Valpo

- Fifth-year senior became 29th player in Valpo history to pass 1,000 career points 1/16 against Cleveland St. en route to 21 points on 8-of-11 shooting

- Currently second in league in 3-point percentage (.455)

- Seventh in Crusader history in career 3-point percentage (.422); eighth in 3-pointers made (151)

- Leads team in assists with 2.7/game; 283 career assists ranks 14th in Crusader history

- Has scored in double figures 14 times on the year, including each of the last eight games

- Set a new career high with 25 points 11/19 against IU-South Bend, including five 3-pointers

						1								
Opponent at Ball St.	Date 11/13	GS	<b>Min</b> 11	<b>FG-FGA</b> 0-2	3FG-FGA 0-1	<b>FT-FTA</b> 0-0	<b>O-D</b> 0-1	<b>REB</b>	<b>PF</b> 4	<b>A</b> 1	<b>TO</b>	<b>Blk</b> 0	Stl 0	Pts 0
at #6/4 UNC	11/15		19	0-2	0-1	0-0	0-1	1		4	1	1	0	0
IU-South Bend	11/19		2	0-3	0-0	0-0	0-0	0	3 2	0	2	0	0	0
at #2/2 MSU	11/22		7	0-2	0-0	0-0	0-0	ő	3	Ő	0	ŏ	ő	ő
at Ga. Southern	11/27		13	1-4	0-0	0-0	0-0	1	4	1	1	Ő	1	
vs. Troy	11/28		14	3-6	0-0	0-0	0-3	3	5	2	3	Ő		6
vs. ArkFort Smith			2	1-2	0-0	0-0	0-0	õ	1	ō	õ	ŏ	0 0	2 6 2
at #23/20 Butler	12/5		-		00		d Not F	lav	•	Ŭ	Ŭ	Ŭ	Ŭ	-
at #5/5 Purdue	12/9		11	0-0	0-0	0-0	1-1	2	1	0	2	0	0	0
Toledo	12/12		14	1-3	0-0	0-0	0-2	2	4	ĭ	1	ĭ	ŏ	2
Concordia (Wis.)			9	1-3	0-0	0-0	1-1	2	4	Ó	2	Ó	ŏ	0 2 2
at IPFW	12/22		1	0-0	0-0	0-0	0-1	1	Ó	õ	0	Õ	Ō	ō
at Akron	12/27	*	13	0-1	0-0	0-0	0-1	1	5	Õ	Ĩ	Õ	Ō	0
Milwaukee	12/31		11	1-2	0-0	0-0	3-2	5	1	0	2	1	0	2
Green Bay	1/2		15	2-4	0-0	0-1	1-3	4	1	0	1	0	0	4
at Detroit	1/8					Di	d Not F	lay						
at Wright St.	1/10		5	0-0	0-0	0-0	0-1	1	0	0	0	0	0	0
Youngstown St.	1/14		6	1-2	0-0	0-0	0-1	1	4	0	0	0	0	2
Cleveland St.	1/16		6	1-2	0-0	0-0	1-1	2	0	0	1	0	0	2
at UIC	1/21		9	0-1	0-0	0-0	0-0	0	2	0	0	0	0	0
at Loyola	1/23		14	1-2	0-0	3-4	4-2	6	2	0	2	1	0	2 2 0 5 5
at Milwaukee	1/29		10	2-3	0-0	1-1	0-1	1	1	0	0	0	0	
at Green Bay	1/31		7	0-0	0-0	0-0	0-0	0	1	0	0	1	0	0
Wright St.	2/4		9	2-4	0-0	0-0	1-0	1	3 5	0	2	0	0	4
Detroit	2/6		8	2-3	0-0	2-2	3-0	3	5	0	3	1	0	6
2009-2010		23-1	216	19-49	0-1	6-8	15-23	38	56	9	24	6	1	44
Pct./Per Game			9.4	.388	.000	.750		1.7		0.4	2.	1		1.9
CAREER		54-10	632	82-183	3-21	22-40	40-54		121	24	59	19	4	189
Pct./Per Game			11.7	.448	.143	.550		1.7		0.4				3.5


	Season Highs
Points	6, twice (M.R. 2/6/10)
Rebounds	6, at Loyola (1/23/10)
Assists	4, at North Carolina (11/15/09)
FG Made	3, vs. Troy (11/28/09)
3Pt Made	None
FT Made	3, at Loyola (1/23/10)

	Career Highs
Points	16, Marian (11/15/08)
Rebounds	7, twice (M.R. 2/18/09)
Assists	4, twice (M.R. 11/15/09)
FG Made	8, Marian (11/15/08)
3Pt Made	1, three times (M.R. 2/7/09)
FT Made	3, three times (M.R. 1/23/10)

Opponent at Ball St.         Dat 11/1           at #6/4 UNC         11/1           1U-South Bend         11/1           at Ga. Southern         11/2           at #2/2 MSU         11/2           at #2/2 MSU         11/2           at #2/2 MSU         11/2           at #2/2 MSU         11/2           at #2/2 Butler         12/2           at #2/3/20 Butler         12/7           Concordia (Wis.)         12/7           Concordia (Wis.)         12/7           Akron         12/2           at Akron         12/2           Green Bay         1/2           at Wright St.         1/1           Youngstown St.         1/1           At UIC         1/2           at Milwaukee         1/2           at Milwaukee         1/2           at Milwaukee         1/2           at Green Bay         1/2           at Green Bay         1/2           at Milwaukee         1/2           at Green Bay	3 5 9 22 77 8 9 5 9 2 2 7 8 9 5 7 7 8 9 7 7 8 7 7	Min 29 31 28 28 33 20 31 31 25 24 23 31 23 21 20 21 26 32 29 30 27 27	$\begin{array}{c} \textbf{FG-FGA} \\ 2\text{-}7 \\ 7\text{-}14 \\ 7\text{-}9 \\ 3\text{-}10 \\ 3\text{-}7 \\ 2\text{-}5 \\ 6\text{-}12 \\ 2\text{-}6 \\ 1\text{-}2 \\ 5\text{-}13 \\ 3\text{-}10 \\ 2\text{-}4 \\ 1\text{-}5 \\ 3\text{-}10 \\ 2\text{-}4 \\ 1\text{-}5 \\ 3\text{-}10 \\ 4\text{-}8 \\ 5\text{-}10 \\ 4\text{-}8 \\ 5\text{-}10 \\ 4\text{-}9 \end{array}$	<b>3FG-FGA</b> 1-4 4-6 5-6 2-5 2-5 4-8 0-1 0-1 3-8 1-3 0-3 1-3 0-3 1-3 0-3 1-3 0-3 1-2 4-6 2-4 2-4 5-7 2-4 2-5	FT-FTA 6-7 2-2 6-8 1-2 2-2 2-2 2-2 2-2 2-2 2-2 2-2 2-2 2-2	<b>O-D</b> 1-2 0-2 0-2 1-2 0-2 0-2 0-0 0-1 0-2 0-0 0-1 0-2 0-0 0-1 0-3 0-0 0-1 0-3 0-0 0-3 0-0 0-2 0-0 0-2 0-2 0-2 0-2 0-2 0-2 0-2	<b>REB</b> 3 2 1 2 3 1 2 2 0 1 5 1 2 0 1 0 1 3 0 5 4 3 2 2 2	<b>PF</b> 2 4 3 4 4 1 2 1 2 3 4 5 1 2 3 3 4 3 2 1 1 5 0 1 2	<b>A</b> 6 0 2 3 6 3 4 3 1 3 1 2 0 3 4 1 1 2 2 2 4 4 6 3 2	<b>TO</b> 1 1 4 1 4 2 2 4 1 1 0 3 2 1 1 3 2 0 3 1 2 1 2 3 2	Bik 0 0 0 0 0 0 0 0 0 0 0 0 0 0 0 0 0 0 0	<b>Stl</b> 0 1 1 0 2 1 1 2 0 0 0 0 0 0 0 0 0 0 0 0	Pts 11 225 9 10 6 18 6 4 15 8 8 3 7 2 21 10 17 11 7 22 21 10 17 11 20 25 9 10 6 8 8 7 2 7 22 10 10 6 18 6 18 6 17 25 9 10 6 18 6 18 75 9 10 6 18 75 9 10 6 18 75 9 10 6 18 75 9 10 75 9 10 75 9 10 75 9 10 75 9 10 75 9 10 75 9 10 75 9 10 75 9 10 75 9 10 75 9 10 75 9 10 75 9 10 75 9 10 75 9 10 75 9 10 75 10 10 10 10 10 10 10 10 10 10 10 10 10
2009-2010 Pct./Per Game	25-19	679 27.2	94-207 .454	46-101 .455	53-62 .855	8-40	48 1.9	63	68 2.7	47	2	17	287 11.5
CAREER Pct./Per Game	122-77	2917 23.9	374-796 .470	151-358 .422	193-246 .785	46-199	245 2.0	273	283 2.3	189	12	61	1092 9.0

	Season Highs
Points	25, IUSB (11/19/09)
Rebounds	5, twice (M.R. 1/21/10)
Assists	6, three times (M.R. 1/31/10)
FG Made	9, Youngstown St. (1/14/10)
3Pt Made	5, twice (M.R. 1/29/10)
FT Made	7, Wright St. (2/4/10)

	Career Highs
Points	25, IUSB (11/19/09)
Rebounds	6, twice (M.R. 2/1/07)
Assists	9, Marquette (11/27/06)
FG Made	9, Youngstown St. (1/14/10)
3Pt Made	5, four times (M.R. 1/29/10)
FT Made	8, twice (M.R. 12/23/06)



### Monday, February 8, 2010 - 7:05 p.m.

Men's Basketball Contact: Aaron Leavitt Aaron.Leavitt@valpo.edu 219.464.6953 (phone) \* 219.464.5762 (jax) 1009 Union Street \* Valparaiso, IN \* 46383 nvnv.valpoathletics.com



# #14 HOWARD LITTLE

### Guard \* Junior \* 6'3" Chicago, III./Stoneridge [Calif.] School

- Has appeared in all 25 of Valpo's games this season, making 12 starts

- Tallied first double-double of his career 1/23 at Loyola, scoring a season-best 15 points and matching his career high with 14 rebounds

- Surpassed 500 points for his career 1/21 at UIC, scoring 14 points and setting a new career high with seven made free throws

- Leads Crusaders in steals (1.2/game); ranks third on squad in rebounding (4.1/game)

- Has scored in double figures seven times on the year

- Posted ten points, five rebounds (including four offensive) and three steals 1/2 against Green Bay

- Scored a season-high 14 points 12/5 at #23/20 Butler, going 6-of-10 from the floor



#20 TOMMY KURTH

### Guard \* Freshman \* 6'1" Osceola, Ind./ Penn

- Freshman has appeared in 24 games this year, starting each of the last  $17\,$ 

- Solid ballhandler is second on team with assist/ turnover ratio of 1.62

- Connected on a pair of 3-pointers 1/31 at Green Bay to match season-high six points

- Matched season-best with five assists 1/16 in win over Cleveland State

- Pulled down a career-best six rebounds at IPFW 12/22

- Handed out four assists and registered four steals 12/19 against Concordia

- Knocked down a pair of triples for six points 12/5 at Butler

- Dished out five assists without committing a turn-over in first career game 11/13 at Ball State

						1								
IU-South Bend at #2/2 MSU at Ga. Southern vs. Troy vs. ArkFort Smith at #23/20 Butler at #5/5 Purdue Toledo Concordia (Wis.) at IPFW at Akron	12/5 12/9 12/12	GS * * * * * * * * * * *	Min 20 15 31 26 24 13 30 25 24 26 27 14 30 25 24 26 27 14 30 0 17 20 25 11 29 11	<b>FG-FGA</b> 4-6 1-6 5-9 1-4 2-3 1-6 3-7 6-10 0-3 2-5 2-4 1-3 4-7 3-3 1-3 2-4 3-7 7-11 2-3 0-2 2-3 1-2	<b>3FG-FGA</b> 2-3 0-2 0-2 0-2 0-2 0-2 0-2 0-2 0-2 0-2 0-2	<b>FT-FTA</b> 0-0 0-0 1-3 0-0 2-3 0-0 2-2 2-4 1-2 2-4 1-2 0-0 0-1 1-2 2-4 0-1 2-4 0-1 2-4 0-1 2-4 0-1 2-4 0-1 2-4 0-0 1-2 -0 0-1 1-2 0-0 1-3 1-2 0-0 0-1 1-2 1-2 1-2 1-2 1-2 1-2 1-2 1-2 1-2 1	<b>O-D</b> 1-2 1-3 1-3 1-3 0-2 0-3 0-3 0-3 0-3 4-2 1-6 3-2 4-1 3-4 1-2 1-0 2-1 4-10 2-1 4-10 1-2 0-0	<b>REB</b> 3 4 4 6 4 2 5 2 3 3 6 7 4 4 5 7 3 1 3 4 4 3 1 5 0	<b>PF</b> 5321304141252151312314521	<b>A</b> 0 0 2 3 4 0 3 3 0 0 5 0 2 0 1 2 1 0 5 2 3 0 0 3 0	<b>TO</b> 1 1 0 0 2 1 1 1 3 0 3 1 4 1 3 1 0 0 1 1 1 0 1 1 0	<b>Bik</b> 1 0 1 0 0 0 0 0 0 0 0 0 0 0 0 0 0 0 0	<b>Stil</b> 2 1 2 3 4 1 2 1 1 1 0 1 0 0 3 2 1 0 0 3 3 0 0 0 0	$\begin{array}{c} \textbf{Pts} \\ \textbf{10} \\ \textbf{212} \\ \textbf{620} \\ \textbf{1415256210626614155093} \end{array}$
Detroit	2/0		11	1-2	0-1	1-1	0-0	0	1	0	0	0	0	3
2009-2010 Pct./Per Game		25-12	566 22.6	59-124 .476	7-37 .189	29-53 .547	42-61	103 4.1	62	39 1.6	28	4	31	154 6.2
CAREER Pct./Per Game		91-43	1804 19.8	194-454 .427	53-167 .317	93-168 .554	126-173	3299 3.3	191	98 1.1	101	8	93	534 5.9


	Season Highs
Points	15, at Loyola (1/23/10)
Rebounds	14, at Loyola (1/23/10)
Assists	5, twice (M.R. 1/16/10)
FG Made	7, at Loyola (1/23/10)
3Pt Made	2, twice (M.R. 11/29/09)
FT Made	7, at UIC (1/21/10)

	Career Highs
Points	28, Green Bay (1/24/09)
Rebounds	14, twice (M.R. 1/23/10)
Assists	5, twice (M.R. 1/16/10)
FG Made	9, Green Bay (1/24/09)
3Pt Made	6, Green Bay (1/24/09)
FT Made	7, at UIC (1/21/10)

Opponent	Date	GS		FG-FGA	3FG-FGA		O-D	REB	PF	A	то	Blk	Stl	Pts
at Ball St. at #6/4 UNC	11/13 11/15		21 8	0-3 1-1	0-3 1-1	0-0 0-2	0-1 0-0	1 0	2 2	5 0	0	0	2	0 3
IU-South Bend	11/19		8	1-1	1-1	0-2	0-0	1	1	0	0	0	0	3
at #2/2 MSU	11/22		15	0-1	0-1	0-0	0-1	1	3	1	0	1	1	0
at Ga. Southern	11/27		3	0-0	0-0	0-0	0-0	ò	0	Ó	1	0	Ó	Ő
vs. Trov	11/28		14	0-3	0-2	0-0	0-2	2	1	2	ò	õ	2	ŏ
vs. ArkFort Smith			• •	00	0 2		d Not F	Plav		-	Ŭ	Ŭ	-	0
at #23/20 Butler	12/5		16	2-2	2-2	0-0	0-1	1	3	2	1	0	1	6
at #5/5 Purdue	12/9	*	26	1-3	0-2	1-1	0-0	0	1	2	2	0	1	3
Toledo	12/12	*	27	1-1	1-1	1-3	0-4	4	1		0	0	1	4
Concordia (Wis.)			28	0-0	0-0	0-0	0-3	3	2	4	1	0	4	0
at IPFW	12/22		27	1-4	1-3	0-0	1-5	6	1	1	2	0	1	3
at Akron	12/27	*	25	0-1	0-1	0-0	0-1	1	3 2	0	3	0	1	0
Milwaukee	12/31	*	21	0-1	0-1	0-0	0-2	2		2	0	0	0	0
Green Bay	1/2	*	20	0-0	0-0	2-3	0-1	1	0	1	0	0	0	2
at Detroit	1/8	*	28	1-3	1-2	0-0	0-4	4	1	1	1	0	1	3
at Wright St.	1/10 1/14	*	20 24	2-2 0-1	0-0	1-1	0-2 0-3	2 3	2	3	2	0	0 2	5 3
Youngstown St. Cleveland St.	1/14	*	24 33	1-4	0-1 1-4	3-4 0-1	0-3	3	2	5	2	0	2	3
at UIC	1/21	*	24	0-4	0-2	0-1	1-0	1	2	1	2	0	0	0
at Lovola	1/23	*	12	0-0	0-2	0-0	0-1	1	1	2	1	0	0	0
at Milwaukee	1/29	*	11	0-3	0-3	0-0	0-1	1	Ó	3	0	ő	1	ŏ
at Green Bay	1/31	*	22	2-2	2-2	0-0	0-3	3	3	ĭ	2	ŏ	ò	ő
Wright St.	2/4	*	22	0-1	0-1	0-0	0-1	1	5	Ö	ō	ŏ	1	õ
Detroit	2/6	*	20	2-3	1-1	0-0	2-2	4	2	Õ	1	Ō	1	5
2009-2010		24-17	475	15-44	11-34	8-15	4-42	46	40	39	24	1	20	49
Pct./Per Game			19.8	.341	.324	.533		1.9		1.6	2.			2.0



	Career Highs
Points	6, twice (M.R. 1/31/10)
Rebounds	6, at IPFW (12/22/09)
Assists	5, twice (M.R. 1/16/10)
FG Made	2, four times (M.R. 2/6/10)
3Pt Made	2, twice (M.R. 1/31/10)
FT Made	3, Youngstown St. (1/14/10)



#### Monday, February 8, 2010 - 7:05 p.m.

Men's Basketball Contact: Aaron Leavitt Aaron.Leavitt@valpo.edu 219.464.6953 (phone) \* 219.464.5762 (jax) 1009 Union Street \* Valparaiso, IN \* 46383 nvnv.valpoathletics.com



# #23 MATT KENNEY

### Guard \* Freshman \* 6'3" Mooresville, Ind./ Mooresville

- Has appeared in all 25 games, making five starts - Leads team with 2.45 assist/turnover ratio and is third on squad with 2.2 assists/game

Blocked a career-best four shots, including one inside the final minute, last time out in win over Detroit
Matched season best with 11 points on 4-of-4 shooting and handed out four assists 1/31 in win over GB
Scored nine points and grabbed career-high four rebounds 1/29 at Milwaukee

- Played career-high 26 minutes 12/31 in win over Milwaukee, scoring ten points on 4-of-5 shooting

- Knocked down three 3-pointers en route to careerhigh 11 points 11/28 vs. Troy

- Registered seven assists without a turnover in win over Arkansas-Fort Smith 11/29



# #32 BRANDON WOOD

### Guard \* Jr./So. \* 6'2" Kokomo, Ind./Kokomo [Highland C.C./Southern III.]

Transfer has started 24 of 25 games this year
Leads Horizon League and team with 18.6 points/ game

- Scored in double figures 23 times and surpassed 20 points on ten occasions

- Has paced Valpo in the scoring column in 15 games - Hit season-best 11 free throws 1/31 at Green Bay while scoring 26 points in win

- Scored 20 points while also matching career best with six assists and grabbing six rebounds 1/14 in win over YSU

- Set a new Crusader D-I record with 39 points 11/ 27 at Georgia Southern, going 13-of-18 from the floor and 10-of-12 from the foul line

- Posted 30 points, including six 3-pointers, 11/15 at #6/4 North Carolina

	Season Highs
Points	11, twice (M.R. 1/31/10)
Rebounds	4, at Milwaukee (1/29/10)
Assists	7, vs. ArkFort Smith (11/29/09)
FG Made	4, twice (M.R. 1/31/10)
3Pt Made	3, vs. Troy (11/28/09)
FT Made	4, at Akron (12/27/09)

	Career Highs
Points	11, twice (M.R. 1/31/10)
Rebounds	4, at Milwaukee (1/29/10)
Assists	7, vs. ArkFort Smith (11/29/09)
FG Made	4, twice (M.R. 1/31/10)
3Pt Made	3, vs. Troy (11/28/09)
FT Made	4, at Akron (12/27/09)


Opponent at Ball St. at #6/4 UNC IU-South Bend at #2/2 MSU at Ga. Southern vs. Troy vs. ArkFort Smith	Date 11/13 11/15 11/19 11/22 11/27 11/28 11/29	GS * * * *	Min 30 34 23 31 36 29 34	FG-FGA 9-23 12-19 4-10 7-18 13-18 6-14 5-8	<b>3FG-FGA</b> 3-6 6-10 0-3 1-6 3-7 4-9 0-2	<b>FT-FTA</b> 4-4 0-1 4-6 9-10 10-12 3-4 2-4	<b>O-D</b> 4-1 0-1 1-2 0-2 1-8 2-2 1-6	<b>REB</b> 5 1 3 2 9 4 7	<b>PF</b> 3 4 1 2 2	<b>A</b> 2 0 0 3 0 3	<b>TO</b> 3 2 2 3 4 1	Blk 0 1 0 0 0 0	<b>Stl</b> 1 2 0 2 3 0 2	Pts 25 30 12 24 39 19 12
at #23/20 Butler	12/5	*	27	2-6	1-3	2-2	0-1	1	5 2	2	3	0	0	7
at #5/5 Purdue	12/9		32	6-14	3-4	6-6	2-7	9	2	1	4	1	0	21
Toledo	12/12	*	28	5-10	1-3	2-4	0-5	5	2	6	3	0	1	13
Concordia (Wis.)		*	27	8-13	1-3	4-5	1-5	6	0	6	4	0	0	21
at IPFW	12/22	*	31	9-16	4-7	1-4	2-4	6	3	1	3	0	1	23
at Akron	12/27		33	7-17	3-8	1-2	1-4	5	2	0	3	0	1	18
Milwaukee	12/31	*	37	6-15	4-7	6-6	0-5	5	0	2	3	0	2	22
Green Bay	1/2	*	36	6-14	2-3	4-4	0-8	8 2	3 5	1	4	0	2	18
at Detroit	1/8		27	6-10	1-1	0-1	0-2		5	3	6	0	2	13
at Wright St.	1/10	*	34	2-8	0-0	2-2	1-4	5	1	5	1	0	0	6
Youngstown St.	1/14	÷.	35	6-13	2-4	6-6	2-4	6	3	6	4	0	0	20
Cleveland St.	1/16	*	34	6-12	2-5	3-4	0-4	4	1	2	0	0	0	17
at UIC	1/21		32	5-17	1-5	5-6	0-2	2	1	0	2	0	1	16
at Loyola at Milwaukee	1/23 1/29	*	25 33	5-11 4-13	0-2 0-3	4-4 4-4	3-3 2-6	6 8	2	4 6	3	1	0 1	14 12
	1/29	*	33 32	4-13 7-13	0-3 1-4	4-4 11-13	2-0 0-4	o 4	2	2	2	1	2	26
at Green Bay		*	32 31	7-13			2-7	4 9			2		2	20 18
Wright St. Detroit	2/4 2/6	*	35	6-15	1-6 2-5	3-5 4-4	1-2	3	3 3	3 2	23	0	23	18
Delivit	2/0		55	0-15	2-0	4-4	1-2	3	3	2	3	0	3	10
2009-2010 Pct./Per Game		25-24	786 31.4	159-343 .464	46-116 .397	100-123 .813	26-99	125 5.0	53	60 2.4	67	4	28	464 18.6

#### Season Highs

	Season Highs
Points 3	9, at Georgia Southern (11/27/09)
Rebounds	9, three times (M.R. 2/4/10)
Assists	6, four times (M.R. 1/29/10)
FG Made	13, at Georgia Southern (11/27/09)
3Pt Made	6, at North Carolina (11/15/09)
FT Made	11, at Green Bay (1/31/10)

#### Career Highs (at Valpo)

Points 3	9, at Georgia Southern (11/27/09)
Rebounds	9, three times (M.R. 2/4/10)
Assists	6, four times (M.R. 1/29/10)
FG Made	13, at Georgia Southern (11/27/09)
3Pt Made	6, at North Carolina (11/15/09)
FT Made	11. at Green Bay (1/31/10)



#### Monday, February 8, 2010 - 7:05 p.m.

Men's Basketball Contact: Aaron Leavitt Aaron.Leavitt@valpo.edu 219.464.6953 (phone) \* 219.464.5762 (jax) 1009 Union Street \* Valparaiso, IN \* 46383 nvnv.valpoathletics.com



# #45 RYAN BROEKHOFF

### Guard \* Freshman \* 6'6" Frankston, Victoria, Australia/ Australian Institute of Sport

- Has played in all 25 games this season, starting six times

- Has scored in double figures five times this year - Pulled down double-figure boards for the second straight game last time out vs. Detroit, tallying 11 rebounds

- Led all players and shattered career high with 13 rebounds 2/4 against Wright St.

- Connected on career-best six 3-pointers 1/23 at Loyola, pacing Crusaders with 20 points

- Put together best all-around game of season 1/16 in win over CSU, going for 13 points, eight rebounds, three assists and three blocked shots

- Connected on four trifectas en route to 17 points and eight rebounds against Concordia 12/19

- Scored 14 points, including three triples, at Georgia Southern 11/27



# #33 CHRIS HALVORSEN

### Forward \* Freshman \* 6'8" St. Paul, Minn./ Henry Sibley

- Has appeared in eight games this year for the Crusaders

- Connected on both shot attempts for four points against Toledo 12/12

- Has registered a pair of rebounds on three occasions, most recently in win over Concordia 12/19

- Handed out two assists twice this year

				_								
GS							PF	Α	то	Blk		Pts
							1	0			1	3
							0	1			1	7
*						2	0	2			0	0
					• •	1	1	1			1	3
							2	2				14
*						2	1	1				2
*						1	0	1	0		0	2
							4		1		1	2
*							1	0	1	0	0	5 9
							2	0	1	0		9
							2	1	1	1		17
						2	1	4	0	1	2	7
						1	1	1	1	0		5
							0	•	1	1		3
	9						1					0
							1	0	•			0
							0	1				5
							1	1		0	0	3
							2		4		1	13
							2	0	1			4
						3	1	0	0	0	2	20
								1	1			8
												10
			1-5	2-3			3	0	0			7
	24	0-7	0-6	3-4	1-10	11	1	1	1	1	2	3
25-6	382	49-115	30-79	24-31	30-64	94	35	24	18	12	14	152
	15.3	.426	.380	.774		3.8		1.0				6.1
	* * * * * * * * * * * *	9 11 * 12 16 * 25 13 * 6 * 14 * 10 * 14 * 10 * 14 * 10 * 10 * 10 * 17 7 9 6 15 15 15 23 17 17 18 20 25 25 24	9         1-4           11         2-2           12         0-1           16         1-4           *         25         5-7           *         13         1-4           *         25         5-7           *         13         1-4           *         6         1-5           *         14         1-3           *         10         2-5           8         3-4           17         6-12           20         1-3           17         2-3           7         1-2           9         0-3           6         0-1           15         2-4           15         1-2           23         6-8           17         0-4           18         6-9           20         3-7           25         2-5           25         2-6           24         0-7      25-6         382         49-115	$\begin{array}{cccccccccccccccccccccccccccccccccccc$								





	Career Highs
ints	20, at Loyola (1/23/10)
bounds	13, Wright St. (2/4/10)
sists	4, at IPFW (12/22/09)
Made	6, three times (M.R. 1/23/10)
t Made	6, at Loyola (1/23/10)
Made	5, at IPFW (12/22/09)

# #42 MILOS MILOSEVIC

# Forward \* Sophomore \* 6'7" Bar, Montenegro/Oakmont (Calif.) H.S. [Yuba College]


- Has seen action in 13 games during first year in Crusader uniform

- Connected on only shot attempt in three minutes 1/8 at Detroit
- Broken into the scoring column five times, including four points 11/28 vs. Troy in a career-high 13 minutes
- Also pulled down three rebounds against the Trojans

- Registered a pair of assists in win over IU-South Bend 11/19

	Season Highs		Career Highs		Care	
Points	4, Toledo (12/12/09)	Points	4, Toledo (12/12/09)	Points	4, vs. Troy (11/28/09)	Points
Rebounds	2, three times (M.R. 12/19/09)	Rebounds	2, three times (M.R. 12/19/09)	Rebounds	3, vs. Troy (11/28/09)	Rebounds
Assists	2, twice (M.R. 12/19/09)	Assists	2, twice (M.R. 12/19/09)	Assists	2, IUSB (11/19/09)	Assists
FG Made	2, Toledo (12/12/09)	FG Made	2, Toledo (12/12/09)	FG Made	2, vs. Troy (11/28/09)	FG Made
3Pt Made	None	3Pt Made	None	3Pt Made	None	3Pt Made
FT Made	1, three times (M.R. 12/27/09)	FT Made	1, three times (M.R. 12/27/09)	FT Made 1,	at Georgia Southern (11/27/09)	FT Made 1

Career H	ighs (at Valpo)
Points	4, vs. Troy (11/28/09)
Rebounds	3, vs. Troy (11/28/09)
Assists	2, IUSB (11/19/09)
FG Made	2, vs. Troy (11/28/09)
3Pt Made	None
FT Made 1, at Ge	orgia Southern (11/27/09)



Monday, February 8, 2010 - 7:05 p.m.

Men's Basketball Contact: Aaron Leavitt Aaron.Leavitt@valpo.edu 219.464.6953 (phone) \* 219.464.5762 (jax) 1009 Union Street \* Valparaiso, IN \* 46383 nvnv.valpoathletics.com



# #3 HRVOJE VUCIC

### Center \* Freshman \* 7'1" Split, Croatia/ Faust Vrancic

- Has not played in a game this season in anticipation of using year as a redshirt season.

- Played basketball in Croatia for Cibona Zagreb, playing for squad in Nike International Junior Tournament each of the last two years

- Averaged 7.8 points and 4.0 rebounds per game in the 2008 tournament, including a 21-point, eightrebound effort in win over Eldo Caserta



### Guard \* Sophomore \* 5'11" Frankenmuth, Mich./ Frankenmuth

- Walk-on has made eight appearances this year for Valpo

- Scored first career field goal at #2/2 Michigan State 11/22

- Handed out first career assist in win over Toledo 12/12

- Came up with an offensive rebound and a steal 12/19 against Concordia


	Season Highs
Points	2, at Michigan St. (11/22/09)
Rebounds	1, Concordia (12/19/09)
Assists	1, Toledo (12/12/09)
FG Made	1, at Michigan St. (11/22/09)
3Pt Made	None
FT Made	None
	Career Highs
Points	2, twice (M.R. 11/22/09)
Rebounds	1, six times (M.R. 12/19/09)
	4 11 1 40 40 100

1, at Michigan St. (11/22/09

2, Detroit (1/8/09

FG Made

3Pt Made FT Made



# #15 ERIK BUGGS

### Guard \* Sophomore \* 5'10" Memphis, Tenn./ Mitchell

- Appeared in six of season's first seven games, making one start, before announcing intention to sit out remainder of season in anticipation of applying for Medical Hardship Waiver due to injury - Started win over Arkansas-Fort Smith 11/29, registering three points, three rebounds and three assists

- Handed out season-best four assists vs. Troy 11/28

- Scored season-high five points against IU-South Bend 11/19

Season Highs										
Points	5, IUSB (11/19/09)									
Rebounds	3, vs. ArkFort Smith (11/29/09)									
Assists	4, vs. Troy (11/28/09)									
FG Made	1, three times (M.R. 11/29/09)									
3Pt Made	1, vs. ArkFort Smith (11/29/09)									
FT Made	3, IUSB (11/19/09)									
	Career Highs									

	ourcer ringino
Points	16, vs. San Diego (11/21/08)
Rebounds	7, Milwaukee (1/22/09)
Assists	8, at UCF (12/22/08)
FG Made	6, three times (M.R. 1/22/09)
3Pt Made	3, vs. San Diego (11/21/08)
FT Made	4, UCF (11/18/08)

# 2009-2010 Valparaiso Basketball Valparaiso Combined Team Statistics (as of Feb 07, 2010) All games

RECORD:	OVERALL	HOME	AWAY	NEUTRAL
ALL GAMES	12-13	7-2	4-10	1-1
CONFERENCE	7-6	4-2	3-4	0-0
NON-CONFERENCE	5-7	3-0	1-6	1-1

					Total		3-Poir	nt	F-Thro	w		Rebou	inds									
##	Player	gp-gs	min	avg	fg-fga	fg%	3fg-fga	3fg%	ft-fta	ft%	off	def	tot	avg	pf	dq	а	to	blk	stl	pts	avg
32	WOOD, Brandon	25-24	786	31.4	159-343	.464	46-116	.397	100-123	.813	26	99	125	5.0	53	2	60	67	4	28	464	18.6
04	JOHNSON, Cory	25-25	733	29.3	140-243	.576	14-27	.519	95-139	.683	58	93	151	6.0	68	3	39	61	17	27	389	15.6
10	McPHERSON, Brando	25-19	679	27.2	94-207	.454	46-101	.455	53-62	.855	8	40	48	1.9	63	2	68	47	2	17	287	11.5
14	LITTLE, Howard	25-12	566	22.6	59-124	.476	7-37	.189	29-53	.547	42	61	103	4.1	62	4	39	28	4	31	154	6.2
45	BROEKHOFF, Ryan	25-6	382	15.3	49-115	.426	30-79	.380	24-31	.774	30	64	94	3.8	35	0	24	18	12	14	152	6.1
01	ROGERS, Michael	25-15	497	19.9	51-119	.429	24-62	.387	13-21	.619	22	38	60	2.4	39	0	19	32	4	13	139	5.6
23	KENNEY, Matt	25-5	455	18.2	33-83	.398	12-44	.273	18-29	.621	10	31	41	1.6	44	0	54	22	9	17	96	3.8
20	KURTH, Tommy	24-17	475	19.8	15-44	.341	11-34	.324	8-15	.533	4	42	46	1.9	40	1	39	24	1	20	49	2.0
05	WITT, Cameron	23-1	216	9.4	19-49	.388	0-1	.000	6-8	.750	15	23	38	1.7	56	3	9	24	6	1	44	1.9
15	BUGGS, Erik	6-1	80	13.3	3-5	.600	1-3	.333	3-4	.750	0	7	7	1.2	15	2	13	10	0	4	10	1.7
42	MILOSEVIC, Milos	13-0	77	5.9	6-14	.429	0-1	.000	1-2	.500	2	10	12	0.9	16	0	3	5	1	1	13	1.0
33	HALVORSEN, Chris	9-0	40	4.4	3-4	.750	0-0	.000	3-7	.429	1	5	6	0.7	4	0	5	4	0	1	9	1.0
11	SHELTON, Nick	8-0	14	1.8	1-2	.500	0-0	.000	0-1	.000	1	0	1	0.1	0	0	1	3	0	1	2	0.3
	Team										41	44	85		1			5				
	Total	25	5000		632-1352	.467	191-505	.378	353-495	.713	260	557	817	32.7	496	17	373	350	60	175	1808	72.3
	Opponents	25	5000		609-1365	.446	175-476	.368	423-617	.686	301	530	831	33.2	445	-	335	333	83	168	1818	72.7

TEAM STATISTICS	VALPO	OPP		Date	Opponent		Score	Att.
SCORING	1808	1818	_	11/13/09	at Ball State	L	78-88	4175
Points per game	72.3	72.7		11/15/09	at #6/4 North Carolina	L	77-88	17020
Scoring margin	-0.4	-		11/19/09	IU-SOUTH BEND	W	78-56	2468
FIELD GOALS-ATT	632-1352	609-1365		11/22/09	at #2/2 Michigan State	L	60-90	14759
Field goal pct	.467	.446		11/27/09	at Georgia Southern	W	97-89	1587
3 POINT FG-ATT	191-505	175-476		11/28/09	vs Troy	L	64-80	598
3-point FG pct	.378	.368		11/29/09	vs Arkansas-Fort Smith	W	86-74	564
3-pt FG made per game	7.6	7.0	*	12/5/09	at #23/20 Butler	L	67-84	6125
FREE THROWS-ATT	353-495	423-617		12/09/09	at #5/5 Purdue	L	62-86	14034
Free throw pct	.713	.686		12/12/09	TOLEDO	W	81-49	3278
F-Throws made per game	14.1	16.9		12/19/09	CONCORDIA (WIS.)	W	83-57	2423
REBOUNDS	817	831		12/22/09	at IPFW	L	72-75	1891
Rebounds per game	32.7	33.2		12/27/09	at Akron	L	57-77	2825
Rebounding margin	-0.6	-	*	12/31/09	MILWAUKEE	W	55-54	2388
ASSISTS	373	335	*	01/02/10	GREEN BAY	L	58-64	2762
Assists per game	14.9	13.4	*	01/08/10	at Detroit	L	67-77	2277
TURNOVERS	350	333	*	1/10/10	at Wright State	L	57-59	4526
Turnovers per game	14.0	13.3	*	01/14/10	YOUNGSTOWN STATE	W	70-66	2489
Turnover margin	-0.7	-	*	01/16/10	CLEVELAND STATE	W	78-71	2377
Assist/turnover ratio	1.1	1.0	*	01/21/10	at UIC	W	64-58	3475
STEALS	175	168	*	01/23/10	at Loyola	W	86-67	3725
Steals per game	7.0	6.7	*	01/29/10	at Milwaukee	L	82-85	3127
BLOCKS	60	83	*	01/31/10	at Green Bay	W	84-79	4081
Blocks per game	2.4	3.3	*	02/04/10	WRIGHT STATE	L	71-75	2535
ATTENDANCE	24374	84789	*	02/06/10	DETROIT	W	74-70	3654
Home games-Avg/Game	9-2708	14-5973						
Neutral site-Avg/Game	-	2-581	*.	- Conference	game			

Score by Periods	1st	2nd	Totals
Valparaiso	850	958	1808
Opponents	830	988	1818

ga

#### 2009-2010 Valparaiso Basketball Valparaiso Combined Team Statistics (as of Feb 07, 2010) Conference games

RECORD:	OVERALL	HOME	AWAY	NEUTRAL
ALL GAMES	7-6	4-2	3-4	0-0
CONFERENCE	7-6	4-2	3-4	0-0
NON-CONFERENCE	0-0	0-0	0-0	0-0

					Total		3-Poir	nt	F-Thro	w		Rebou	inds									
##	Player	gp-gs	min	avg	fg-fga	fg%	3fg-fga	3fg%	ft-fta	ft%	off	def	tot	avg	pf	dq	а	to	blk	stl	pts	avg
32	WOOD, Brandon	13-13	418	32.2	68-163	.417	17-48	.354	54-61	.885	11	52	63	4.8	31	2	38	34	2	15	207	15.9
04	JOHNSON, Cory	13-13	397	30.5	66-115	.574	14-23	.609	53-71	.746	23	50	73	5.6	40	2	25	33	8	9	199	15.3
10	McPHERSON, Brando	13-10	353	27.2	50-106	.472	21-46	.457	24-28	.857	6	19	25	1.9	28	1	37	25	1	11	145	11.2
14	LITTLE, Howard	13-3	281	21.6	35-62	.565	2-17	.118	20-36	.556	24	28	52	4.0	30	2	20	11	1	13	92	7.1
01	ROGERS, Michael	13-12	308	23.7	30-70	.429	15-35	.429	4-9	.444	12	21	33	2.5	25	0	8	18	3	4	79	6.1
45	BROEKHOFF, Ryan	13-1	218	16.8	24-61	.393	15-45	.333	15-19	.789	20	47	67	5.2	23	0	10	11	9	9	78	6.0
23	KENNEY, Matt	13-1	234	18.0	18-46	.391	8-27	.296	4-11	.364	3	15	18	1.4	24	0	25	16	9	5	48	3.7
05	WITT, Cameron	11-0	100	9.1	12-23	.522	0-0	.000	6-8	.750	13	11	24	2.2	20	1	0	11	4	0	30	2.7
20	KURTH, Tommy	13-12	273	21.0	10-26	.385	7-19	.368	6-9	.667	3	24	27	2.1	23	1	22	15	0	7	33	2.5
42	MILOSEVIC, Milos	4-0	15	3.8	1-3	.333	0-0	.000	0-0	.000	1	2	3	0.8	3	0	0	3	0	0	2	0.5
11	SHELTON, Nick	1-0	1	1.0	0-1	.000	0-0	.000	0-0	.000	0	0	0	0.0	0	0	0	0	0	0	0	0.0
33	HALVORSEN, Chris	1-0	2	2.0	0-0	.000	0-0	.000	0-0	.000	0	0	0	0.0	0	0	0	0	0	1	0	0.0
	Team										22	25	47					1				
	Total	13	2600		314-676	.464	99-260	.381	186-252	.738	138	294	432	33.2	247	9	185	178	37	74	913	70.2
	Opponents	13	2600		297-705	.421	97-275	.353	218-310	.703	167	256	423	32.5	229	-	162	153	38	88	909	69.9

TEAM STATISTICS	VALPO	OPP	_	Date	Opponent		Score	Att.
SCORING	913	909	*	12/5/09	at #23/20 Butler	L	67-84	6125
Points per game	70.2	69.9	*	12/31/09	MILWAUKEE	W	55-54	2388
Scoring margin	+0.3	-	*	01/02/10	GREEN BAY	L	58-64	2762
FIELD GOALS-ATT	314-676	297-705	*	01/08/10	at Detroit	L	67-77	2277
Field goal pct	.464	.421	*	1/10/10	at Wright State	L	57-59	4526
3 POINT FG-ATT	99-260	97-275	*	01/14/10	YOUNGSTOWN STATE	W	70-66	2489
3-point FG pct	.381	.353	*	01/16/10	CLEVELAND STATE	W	78-71	2377
3-pt FG made per game	7.6	7.5	*	01/21/10	at UIC	W	64-58	3475
FREE THROWS-ATT	186-252	218-310	*	01/23/10	at Loyola	W	86-67	3725
Free throw pct	.738	.703	*	01/29/10	at Milwaukee	L	82-85	3127
F-Throws made per game	14.3	16.8	*	01/31/10	at Green Bay	W	84-79	4081
REBOUNDS	432	423	*	02/04/10	WRIGHT STATE	L	71-75	2535
Rebounds per game	33.2	32.5	*	02/06/10	DETROIT	W	74-70	3654
Rebounding margin	+0.7	-						
ASSISTS	185	162	*	- Conference	game			
Assists per game	14.2	12.5			0			

Score by Periods	1st	2nd	Totals
Valparaiso	438	475	913
Opponents	394	515	909

178

13.7

-1.9

1.0

74

5.7

37

2.8

-

16205

6-2701

153

11.8

-

1.1

88

6.8

38

2.9

27336

7-3905 0-0

TURNOVERS

STEALS

Turnovers per game

Assist/turnover ratio

Turnover margin

Steals per game BLOCKS

Blocks per game ATTENDANCE

Home games-Avg/Game Neutral site-Avg/Game

#### Official Basketball Box Score -- Game Totals -- Final Statistics Detroit vs Valparaiso 02/06/10 1 p.m. at Valparaiso, Ind. (ARC)

#### Detroit 70 • 14-10, 7-6

			Total	3-Ptr		Re	boun	ds _							
##	Player		FG-FGA	FG-FGA	FT-FTA	Off	Def	Tot	PF	TP	Α	ТО	Blk	Stl	Min
00	KEELING, Xavier	f	5-14	1-4	6-8	4	5	9	2	17	2	0	0	3	32
15	KENNEDY, Thomas	f	4-11	0-1	0-1	3	5	8	5	8	1	1	0	1	34
32	HOLMAN, Eli	С	4-6	0-0	5-9	5	2	7	4	13	0	2	0	0	24
01	SIMON, Chase	g	6-17	2-4	6-8	4	2	6	4	20	2	4	0	1	37
11	PAYNE, Woody	g	2-6	0-0	4-4	0	5	5	4	8	5	1	0	1	31
03	LEE, Lamar		0-2	0-2	0-0	0	0	0	0	0	1	1	0	0	5
04	EATMON, Curtis		0-1	0-0	0-0	0	0	0	1	0	0	1	0	0	2
05	FOSTER, Donavan		0-2	0-0	0-0	0	1	1	1	0	0	1	0	2	14
24	STEPHENS, Eulis		1-2	0-0	0-2	0	0	0	0	2	0	0	0	0	10
30	BLUE, Eugene		1-4	0-0	0-0	0	0	0	4	2	0	1	0	0	11
	Team					5	1	6							
	Totals		23-65	3-11	21-32	21	21	42	25	70	11	12	0	8	200
	FG % 1st Half:7-3619.4%FG % 1st Half:0-50.0%FT % 1st Half:10-1662.5%	2r	nd half: 3	6-29 55.2 8-6 50.0 1-16 68.8	0% Gar	me:	23-65 3-11 21-32	2	5.4% 7.3% 5.6%						Deadball Lebounds 3

#### Valparaiso 74 • 12-13, 7-6

			Total	3-Ptr		Rel	boun	ds							
##	Player		FG-FGA	FG-FGA	FT-FTA	Off	Def	Tot	PF	TP	Α	то	Blk	Stl	Min
04	JOHNSON, Cory	f	3-5	0-1	6-6	1	5	6	5	12	5	2	0	1	28
01	ROGERS, Michael	g	5-8	2-5	1-3	0	2	2	3	13	1	3	0	0	28
10	McPHERSON, Brandon	g	4-9	2-5	2-2	0	2	2	2	12	2	2	0	0	27
20	KURTH, Tommy	g	2-3	1-1	0-0	2	2	4	2	5	0	1	0	1	20
32	WOOD, Brandon	g	6-15	2-5	4-4	1	2	3	3	18	2	3	0	3	35
05	WITT, Cameron		2-3	0-0	2-2	3	0	3	5	6	0	3	1	0	8
14	LITTLE, Howard		1-2	0-1	1-1	0	0	0	1	3	0	0	0	0	11
23	KENNEY, Matt		1-2	0-1	0-0	0	2	2	2	2	2	2	4	0	19
45	BROEKHOFF, Ryan		0-7	0-6	3-4	1	10	11	1	3	1	1	1	2	24
	Team					1	4	5							
	Totals		24-54	7-25	19-22	9	29	38	24	74	13	17	6	7	200
	FG % 1st Half: 14-30 46.7% FG % 1st Half: 3-14 21.4% FT % 1st Half: 12-12 100.0%	2r	d half: 4-	-24 41.7 11 36.4 10 70.0	4% Gar	ne:	24-54 7-25 19-22	2	4.4% 8.0% 6.4%					_	Deadball Rebounds 3

Officials: Tim Hutchinson, Jeff Albright, Jerry Scherzinger Technical fouls: Detroit-HOLMAN, Eli. Valparaiso-JOHNSON, Cory. Attendance: 3654

Score by periods	1st	2nd	Total
Detroit	24	46	70
Valparaiso	43	31	74

Last FG - DETROIT 2nd-01:38, VALPO 2nd-02:04. Largest lead - DETROIT by 4 2nd-09:59, VALPO by 19 1st-00:41.

	In	Off	2nd	Fast	
Points	Paint	T/O	Chance	Break	Bench
DETROIT	36	19	16	10	4
VALPO	32	14	8	10	14

Score tied - 3 times. Lead changed - 5 times.

#### 2009-2010 Valparaiso Basketball Valparaiso Points-Rebounds-Assists (as of Feb 07, 2010) All games

				01	04	05	10	11	14	15
Opponent	Date	Score		ROGERS,MIC	JOHNSON,CO	WITT,CAMER	MCPHERSON,	SHELTON,NI	LITTLE,HOW	BUGGS,ERIK
at Ball State	11/13/09	78-88	L	6-2-1	21-9-0	0-1-1	11-3-6	DNP	10-3-0	0-0-1
at #6/4 North Carolina	11/15/09	77-88	L	0-1-2	7-5-4	0-1-4	20-2-0	DNP	2-4-0	0-0-0
IU-SOUTH BEND	11/19/09	78-56	W	4-6-0	16-12-1	0-0-0	25-1-2	0-0-0	11-4-2	5-2-3
at #2/2 Michigan State	11/22/09	60-90	L	4-4-1	16-2-1	0-0-0	9-2-3	2-0-0	2-6-3	DNP
at Georgia Southern	11/27/09	97-89	W	7-1-0	14-5-2	2-1-1	10-3-6	DNP	6-4-4	0-0-2
vs Troy	11/28/09	64-80	L	0-0-0	11-8-0	6-3-2	6-1-3	0-0-0	2-2-0	2-2-4
vs Arkansas-Fort Smith	11/29/09	86-74	W	9-1-1	26-9-2	2-0-0	18-2-4	DNP	10-5-3	3-3-3
at #23/20 Butler	12/5/09	67-84	L	12-2-2	17-5-2	DNP	6-2-3	DNP	14-2-3	DNP
at #5/5 Purdue	12/09/09	62-86	L	7-2-1	11-4-2	0-2-0	4-0-1	0-0-0	1-3-0	DNP
TOLEDO	12/12/09	81-49	W	9-3-1	15-9-1	2-2-1	15-1-3	0-0-1	5-3-0	DNP
CONCORDIA (WIS.)	12/19/09	83-57	W	11-5-3	20-5-1	2-2-0	8-5-1	0-1-0	2-6-5	DNP
at IPFW	12/22/09	72-75	L	2-1-0	22-8-0	0-1-0	8-1-2	DNP	5-7-0	DNP
at Akron	12/27/09	57-77	L	1-1-1	11-2-0	0-1-0	8-2-0	0-0-0	6-4-2	DNP
MILWAUKEE	12/31/09	55-54	W	8-2-1	5-5-0	2-5-0	3-0-3	DNP	2-4-0	DNP
GREEN BAY	01/02/10	58-64	L	3-1-1	14-3-0	4-4-0	7-1-4	DNP	10-5-1	DNP
at Detroit	01/08/10	67-77	L	5-3-1	31-5-2	DNP	2-0-1	DNP	6-7-2	DNP
at Wright State	1/10/10	57-59	L	12-1-0	17-9-1	0-1-0	7-1-1	DNP	2-3-1	DNP
YOUNGSTOWN STATE	01/14/10	70-66	W	4-6-0	10-6-2	2-1-0	22-3-2	DNP	6-1-0	DNP
CLEVELAND STATE	01/16/10	78-71	W	1-3-1	15-7-0	2-2-0	21-0-2 10-5-2	DNP	6-3-5	DNP
at UIC	01/21/10 01/23/10	64-58 86-67	W	11-4-0 5-2-0	9-12-4 12-4-5	0-0-0 5-6-0	10-5-2	DNP 0-0-0	14-4-2 15-14-3	DNP DNP
at Loyola			W		21-7-1			DNP	5-3-0	
at Milwaukee	01/29/10 01/31/10	82-85 84-79	L	5-4-0 0-1-1	20-2-3	5-1-0 0-0-0	17-3-4 11-2-6	DNP	0-1-0	DNP DNP
at Green Bay WRIGHT STATE	02/04/10	04-79 71-75	W	0-1-1	20-2-3	4-1-0	17-2-3	DNP	9-5-3	DNP
DETROIT	02/04/10	74-70	W	13-2-1	12-6-5	6-3-0	12-2-2	DNP	3-0-0	DNP
DETROIT	02/00/10	14-10	VV	13-2-1	12-0-5	0-3-0	12-2-2	DINF	3-0-0	DINF
				20	23	32	33	42	45	
Opponent	Date	Score		KURTH,TOMM	KENNEY,MAT	WOOD,BRAND	HALVORSEN,	MILOSEVIC,	BROEKHOFF,	
at Ball State	11/13/09	78-88	L	KURTH,TOMM 0-1-5	KENNEY,MAT 2-2-2	<b>WOOD,BRAND</b> 25-5-2	HALVORSEN, 0-0-0	MILOSEVIC, DNP	BROEKHOFF, 3-0-0	
at Ball State at #6/4 North Carolina	11/13/09 11/15/09	78-88 77-88	L	KURTH,TOMM 0-1-5 3-0-0	KENNEY,MAT 2-2-2 8-3-3	WOOD,BRAND 25-5-2 30-1-0	HALVORSEN, 0-0-0 DNP	MILOSEVIC, DNP 0-0-0	BROEKHOFF, 3-0-0 7-1-1	
at Ball State at #6/4 North Carolina IU-SOUTH BEND	11/13/09 11/15/09 11/19/09	78-88 77-88 78-56	L L W	KURTH,TOMM 0-1-5 3-0-0 3-1-0	KENNEY,MAT 2-2-2 8-3-3 0-2-1	WOOD,BRAND 25-5-2 30-1-0 12-3-0	HALVORSEN, 0-0-0 DNP 2-0-0	MILOSEVIC, DNP 0-0-0 0-1-2	BROEKHOFF, 3-0-0 7-1-1 0-2-2	
at Ball State at #6/4 North Carolina IU-SOUTH BEND at #2/2 Michigan State	11/13/09 11/15/09 11/19/09 11/22/09	78-88 77-88 78-56 60-90	L L W L	KURTH,TOMM 0-1-5 3-0-0 3-1-0 0-1-1	KENNEY,MAT 2-2-2 8-3-3 0-2-1 0-2-2	WOOD,BRAND 25-5-2 30-1-0 12-3-0 24-2-0	HALVORSEN, 0-0-0 DNP 2-0-0 0-2-0	MILOSEVIC, DNP 0-0-0 0-1-2 0-1-0	BROEKHOFF, 3-0-0 7-1-1 0-2-2 3-1-1	
at Ball State at #6/4 North Carolina IU-SOUTH BEND at #2/2 Michigan State at Georgia Southern	11/13/09 11/15/09 11/19/09 11/22/09 11/27/09	78-88 77-88 78-56 60-90 97-89	L W L W	KURTH,TOMM 0-1-5 3-0-0 3-1-0 0-1-1 0-0-0	KENNEY,MAT 2-2-2 8-3-3 0-2-1 0-2-2 2-1-2	WOOD,BRAND 25-5-2 30-1-0 12-3-0 24-2-0 39-9-3	HALVORSEN, 0-0-0 DNP 2-0-0 0-2-0 DNP	MILOSEVIC, DNP 0-0-0 0-1-2 0-1-0 3-2-1	BROEKHOFF, 3-0-0 7-1-1 0-2-2 3-1-1 14-5-2	
at Ball State at #6/4 North Carolina IU-SOUTH BEND at #2/2 Michigan State at Georgia Southern vs Troy	11/13/09 11/15/09 11/19/09 11/22/09 11/27/09 11/28/09	78-88 77-88 78-56 60-90 97-89 64-80	L W L W L	KURTH,TOMM 0-1-5 3-0-0 3-1-0 0-1-1 0-0-0 0-2-2	KENNEY,MAT 2-2-2 8-3-3 0-2-1 0-2-2 2-1-2 11-0-2	WOOD,BRAND 25-5-2 30-1-0 12-3-0 24-2-0 39-9-3 19-4-0	HALVORSEN, 0-0-0 DNP 2-0-0 0-2-0 DNP 1-0-2	MILOSEVIC, DNP 0-0-0 0-1-2 0-1-0 3-2-1 4-3-0	BROEKHOFF, 3-0-0 7-1-1 0-2-2 3-1-1 14-5-2 2-2-1	
at Ball State at #6/4 North Carolina IU-SOUTH BEND at #2/2 Michigan State at Georgia Southern vs Troy vs Arkansas-Fort Smith	11/13/09 11/15/09 11/19/09 11/22/09 11/27/09 11/28/09 11/29/09	78-88 77-88 78-56 60-90 97-89 64-80 86-74	L W L W L W	KURTH,TOMM 0-1-5 3-0-0 3-1-0 0-1-1 0-0-0 0-2-2 DNP	KENNEY,MAT 2-2-2 8-3-3 0-2-1 0-2-2 2-1-2 11-0-2 2-3-7	WOOD,BRAND 25-5-2 30-1-0 12-3-0 24-2-0 39-9-3 19-4-0 12-7-3	HALVORSEN, 0-0-0 DNP 2-0-0 0-2-0 DNP 1-0-2 DNP	MILOSEVIC, DNP 0-0-0 0-1-2 0-1-0 3-2-1 4-3-0 2-1-0	BROEKHOFF, 3-0-0 7-1-1 0-2-2 3-1-1 14-5-2 2-2-1 2-1-1	
at Ball State at #6/4 North Carolina IU-SOUTH BEND at #2/2 Michigan State at Georgia Southern vs Troy vs Arkansas-Fort Smith at #23/20 Butler	11/13/09 11/15/09 11/19/09 11/22/09 11/27/09 11/28/09 11/29/09 12/5/09	78-88 77-88 78-56 60-90 97-89 64-80 86-74 67-84	L W L W L W	KURTH,TOMM 0-1-5 3-0-0 3-1-0 0-1-1 0-0-0 0-2-2 DNP 6-1-2	KENNEY,MAT 2-2-2 8-3-3 0-2-1 0-2-2 2-1-2 2-1-2 11-0-2 2-3-7 3-1-0	WOOD,BRAND 25-5-2 30-1-0 12-3-0 24-2-0 39-9-3 19-4-0 12-7-3 7-1-2	HALVORSEN, 0-0-0 DNP 2-0-0 0-2-0 DNP 1-0-2 DNP 0-0-0	MILOSEVIC, DNP 0-0-0 0-1-2 0-1-0 3-2-1 4-3-0 2-1-0 0-2-0	BROEKHOFF, 3-0-0 7-1-1 0-2-2 3-1-1 14-5-2 2-2-1 2-1-1 2-1-1 2-2-0	
at Ball State at #6/4 North Carolina IU-SOUTH BEND at #2/2 Michigan State at Georgia Southern vs Troy vs Arkansas-Fort Smith at #23/20 Butler at #5/5 Purdue	11/13/09 11/15/09 11/19/09 11/22/09 11/27/09 11/28/09 11/29/09 12/5/09 12/09/09	78-88 77-88 78-56 60-90 97-89 64-80 86-74 67-84 62-86	L W L W L W L L	KURTH,TOMM 0-1-5 3-0-0 3-1-0 0-1-1 0-0-0 0-2-2 DNP 6-1-2 3-0-2	KENNEY,MAT 2-2-2 8-3-3 0-2-1 2-1-2 2-1-2 11-0-2 2-3-7 3-1-0 9-3-2	WOOD,BRAND 25-5-2 30-1-0 12-3-0 24-2-0 39-9-3 19-4-0 12-7-3 7-1-2 21-9-1	HALVORSEN, 0-0-0 DNP 2-0-0 0-2-0 DNP 1-0-2 DNP 0-0-0 1-2-0	MILOSEVIC, DNP 0-0-0 0-1-2 0-1-0 3-2-1 4-3-0 2-1-0 0-2-0 0-0-0	BROEKHOFF, 3-0-0 7-1-1 0-2-2 3-1-1 14-5-2 2-2-1 2-2-1 2-1-1 2-2-0 5-2-0	
at Ball State at #6/4 North Carolina IU-SOUTH BEND at #2/2 Michigan State at Georgia Southern vs Troy vs Arkansas-Fort Smith at #23/20 Butler at #5/5 Purdue TOLEDO	11/13/09 11/15/09 11/19/09 11/22/09 11/27/09 11/28/09 11/29/09 12/5/09 12/09/09 12/12/09	78-88 77-88 78-56 60-90 97-89 64-80 86-74 67-84 62-86 81-49	L W L W L W L L W	KURTH,TOMM 0-1-5 3-0-0 3-1-0 0-1-1 0-0-0 0-2-2 DNP 6-1-2 3-0-2 4-4-2	KENNEY,MAT 2-2-2 8-3-3 0-2-1 0-2-2 2-1-2 11-0-2 2-3-7 3-1-0 9-3-2 5-3-2	WOOD,BRAND 25-5-2 30-1-0 12-3-0 24-2-0 39-9-3 19-4-0 12-7-3 7-1-2 21-9-1 13-5-6	HALVORSEN, 0-0-0 DNP 2-0-0 DNP 1-0-2 DNP 0-0-0 1-2-0 4-0-1	MILOSEVIC, DNP 0-0-0 0-1-2 0-1-0 3-2-1 4-3-0 2-1-0 0-2-0 0-2-0 0-0-0 0-1-0	BROEKHOFF, 3-0-0 7-1-1 0-2-2 3-1-1 14-5-2 2-2-1 2-1-1 2-2-0 5-2-0 9-2-0	
at Ball State at #6/4 North Carolina IU-SOUTH BEND at #2/2 Michigan State at Georgia Southern vs Troy vs Arkansas-Fort Smith at #23/20 Butler at #5/5 Purdue TOLEDO CONCORDIA (WIS.)	11/13/09 11/15/09 11/19/09 11/22/09 11/27/09 11/28/09 11/29/09 12/5/09 12/09/09 12/12/09 12/19/09	78-88 77-88 78-56 60-90 97-89 64-80 86-74 67-84 62-86 81-49 83-57	L W L W L L U U W V W	KURTH,TOMM 0-1-5 3-0-0 3-1-0 0-1-1 0-0-0 0-2-2 DNP 6-1-2 3-0-2 4-4-2 0-3-4	KENNEY,MAT 2-2-2 8-3-3 0-2-1 0-2-2 2-1-2 11-0-2 2-3-7 3-1-0 9-3-2 5-3-2 0-1-4	WOOD,BRAND 25-5-2 30-1-0 12:3-0 24-2-0 39-9-3 19-4-0 12-7-3 7-1-2 21-9-1 3-5-6 21-6-6	HALVORSEN, 0-0-0 DNP 2-0-0 DNP 1-0-2 DNP 0-0-0 1-2-0 4-0-1 0-2-2	MILOSEVIC, DNP 0-0-0 0-1-2 0-1-0 3-2-1 4-3-0 2-1-0 0-2-0 0-0-0 0-1-0 2-0-0	BROEKHOFF, 3-0-0 7-1-1 0-2-2 3-1-1 14-5-2 2-2-1 2-1-1 2-2-0 5-2-0 9-2-0 17-8-1	
at Ball State at #6/4 North Carolina IU-SOUTH BEND at #2/2 Michigan State at Georgia Southern vs Troy vs Arkansas-Fort Smith at #23/20 Butler at #5/5 Purdue TOLEDO CONCORDIA (WIS.) at IPFW	11/13/09 11/15/09 11/19/09 11/22/09 11/27/09 11/28/09 11/29/09 12/5/09 12/09/09 12/12/09 12/19/09 12/19/09	78-88 77-88 78-56 60-90 97-89 64-80 86-74 67-84 62-86 81-49 83-57 72-75	L W L W L U W U L W W U L	KURTH,TOMM 0-1-5 3-0-0 3-1-0 0-1-1 0-0-0 0-2-2 DNP 6-1-2 3-0-2 4-4-2 0-3-4 3-6-1	KENNEY,MAT 2-2-2 8-3-3 0-2-1 0-2-2 2-1-2 11-0-2 2-3-7 3-1-0 9-3-2 9-3-2 5-3-2 0-1-4 2-2-1	WOOD,BRAND 25-5-2 30-1-0 12:3-0 24-2-0 39-9-3 19-4-0 12-7-3 7-1-2 21-9-1 13-5-6 21-6-6 23-6-1	HALVORSEN, 0-0-0 DNP 2-0-0 DNP 1-0-2 DNP 0-0-0 1-2-0 4-0-1 0-2-2 DNP	MILOSEVIC, DNP 0-0-0 0-1-2 0-1-0 3-2-1 4-3-0 2-1-0 0-2-0 0-2-0 0-0-0 0-1-0 2-0-0 DNP	BROEKHOFF, 3-0-0 7-1-1 0-2-2 3-1-1 14-5-2 2-2-1 2-1-1 2-2-0 5-2-0 9-2-0 17-8-1 7-2-4	
at Ball State at #6/4 North Carolina IU-SOUTH BEND at #2/2 Michigan State at Georgia Southern vs Troy vs Arkansas-Fort Smith at #23/20 Butler at #5/5 Purdue TOLEDO CONCORDIA (WIS.) at IPFW at Akron	11/13/09 11/15/09 11/19/09 11/22/09 11/27/09 11/28/09 11/29/09 12/5/09 12/09/09 12/12/09 12/12/09 12/19/09 12/22/09	78-88 77-88 78-56 60-90 97-89 64-80 86-74 67-84 62-86 81-49 83-57 72-75 57-77	L W L W L U W L L W U L L	KURTH,TOMM 0-1-5 3-0-0 3-1-0 0-1-1 0-0-0 0-2-2 DNP 6-1-2 3-0-2 4-4-2 0-3-4 3-6-1 0-1-0	KENNEY,MAT 2-2-2 8-3-3 0-2-1 0-2-2 2-1-2 11-0-2 2-3-7 3-1-0 9-3-2 5-3-2 0-1-4 2-2-1 7-1-1	WOOD,BRAND 25-5-2 30-1-0 12:3-0 24-2-0 39-9-3 19-4-0 12-7-3 7-1-2 21-9-1 13-5-6 21-6-6 23-6-1 18-5-0	HALVORSEN, 0-0-0 DNP 2-0-0 0-2-0 DNP 1-0-2 DNP 0-0-0 1-2-0 4-0-1 0-2-2 DNP 1-0-0	MILOSEVIC, DNP 0-0-0 0-1-2 0-1-0 3-2-1 4-3-0 2-1-0 0-2-0 0-0-0 0-1-0 2-0-0 DNP DNP	BROEKHOFF, 3-0-0 7-1-1 0-2-2 3-1-1 14-5-2 2-2-1 2-1-1 2-2-0 5-2-0 9-2-0 17-8-1 7-2-4 5-1-1	
at Ball State at #6/4 North Carolina IU-SOUTH BEND at #2/2 Michigan State at Georgia Southern vs Troy vs Arkansas-Fort Smith at #23/20 Butler at #5/5 Purdue TOLEDO CONCORDIA (WIS.) at IPFW at Akron MILWAUKEE	11/13/09 11/15/09 11/19/09 11/22/09 11/27/09 11/28/09 11/29/09 12/5/09 12/09/09 12/12/09 12/12/09 12/12/09 12/27/09 12/27/09	78-88 77-88 78-56 60-90 97-89 64-80 86-74 67-84 62-86 81-49 83-57 72-75 57-77 55-54	L W L W L U U U U U W U U W	KURTH,TOMM 0-1-5 3-0-0 3-1-0 0-1-1 0-0-0 0-2-2 DNP 6-1-2 3-0-2 4-4-2 0-3-4 3-6-1 0-1-0 0-2-2	KENNEY,MAT 2-2-2 8-3-3 0-2-1 0-2-2 2-1-2 11-0-2 2-3-7 3-1-0 9-3-2 5-3-2 0-1-4 2-2-1 7-1-1 10-2-2	WOOD,BRAND 25-5-2 30-1-0 12-3-0 24-2-0 39-9-3 19-4-0 12-7-3 7-1-2 21-9-1 13-5-6 21-6-6 23-6-1 18-5-0 22-5-2	HALVORSEN, 0-0-0 DNP 2-0-0 0-2-0 DNP 1-0-2 DNP 0-0-0 1-2-0 4-0-1 0-2-2 DNP 1-0-0 DNP	MILOSEVIC, DNP 0-0-0 0-1-2 0-1-0 3-2-1 4-3-0 2-1-0 0-2-0 0-0-0 0-1-0 2-0-0 DNP DNP DNP	BROEKHOFF, 3-0-0 7-1-1 0-2-2 3-1-1 14-5-2 2-2-1 2-1-1 2-2-0 5-2-0 9-2-0 17-8-1 7-2-4 5-1-1 3-0-0	
at Ball State at #6/4 North Carolina IU-SOUTH BEND at #2/2 Michigan State at Georgia Southern vs Troy vs Arkansas-Fort Smith at #23/20 Butler at #5/5 Purdue TOLEDO CONCORDIA (WIS.) at IPFW at Akron MILWAUKEE GREEN BAY	11/13/09 11/15/09 11/15/09 11/22/09 11/22/09 11/28/09 11/29/09 12/5/09 12/09/09 12/12/09 12/12/09 12/12/09 12/22/09 12/27/09 12/27/09 12/31/09 01/02/10	78-88 77-88 78-56 60-90 97-89 64-80 86-74 67-84 62-86 81-49 83-57 72-75 57-77 55-54 58-64	L W L W L W L L W L L W L	KURTH,TOMM 0-1-5 3-0-0 0-1-1 0-0-0 0-2-2 DNP 6-1-2 3-0-2 4-4-2 0-3-4 3-6-1 0-1-0 0-2-2 2-1-1	KENNEY,MAT 2-2-2 8-3-3 0-2-1 0-2-2 2-1-2 11-0-2 2-3-7 3-1-0 9-3-2 5-3-2 0-1-4 2-2-1 7-1-1 10-2-2 0-0-2	WOOD,BRAND 25-5-2 30-1-0 12-3-0 24-2-0 39-9-3 19-4-0 12-7-3 7-1-2 21-9-1 13-5-6 21-6-6 23-6-1 18-5-0 22-5-2 18-8-1	HALVORSEN, 0-0-0 DNP 2-0-0 DNP 1-0-2 DNP 0-0-0 1-2-0 4-0-1 0-2-2 DNP 1-0-0 DNP 1-0-0 DNP	MILOSEVIC, DNP 0-0-0 0-1-2 0-1-0 3-2-1 4-3-0 2-1-0 0-2-0 0-0-0 0-1-0 2-0-0 DNP DNP DNP DNP	BROEKHOFF, 3-0-0 7-1-1 0-2-2 3-1-1 14-5-2 2-2-1 2-1-1 2-2-0 5-2-0 9-2-0 17-8-1 7-2-4 5-1-1 3-0-0 0-3-0	
at Ball State at #6/4 North Carolina IU-SOUTH BEND at #2/2 Michigan State at Georgia Southern vs Troy vs Arkansas-Fort Smith at #23/20 Butler at #5/5 Purdue TOLEDO CONCORDIA (WIS.) at IPFW at Akron MILWAUKEE GREEN BAY at Detroit	11/13/09 11/15/09 11/15/09 11/22/09 11/22/09 11/28/09 11/29/09 12/5/09 12/09/09 12/12/09 12/12/09 12/12/09 12/22/09 12/27/09 12/27/09 12/27/09 12/27/09 01/02/10 01/08/10	78-88 77-88 78-56 60-90 97-89 64-80 86-74 67-84 62-86 81-49 83-57 72-75 55-54 58-64 67-77	L W L W L W L L W L L U L L	KURTH,TOMM 0-1-5 3-0-0 0-1-1 0-0-0 0-2-2 DNP 6-1-2 3-0-2 4-4-2 0-3-4 3-6-1 0-1-0 0-2-2 2-1-1 3-4-1	KENNEY,MAT 2-2-2 8-3-3 0-2-1 0-2-2 2-1-2 11-0-2 2-3-7 3-1-0 9-3-2 5-3-2 0-1-4 2-2-1 7-1-1 10-2-2 0-0-2 5-2-4	WOOD,BRAND 25-5-2 30-1-0 12-3-0 24-2-0 39-9-3 19-4-0 12-7-3 7-1-2 21-9-1 13-5-6 21-6-6 23-6-1 18-5-0 22-5-2 18-8-1 13-2-3	HALVORSEN, 0-0-0 DNP 2-0-0 DNP 1-0-2 DNP 0-0-0 1-2-0 4-0-1 0-2-2 DNP 1-0-0 DNP 1-0-0 DNP DNP DNP	MILOSEVIC, DNP 0-0-0 0-1-2 0-1-0 3-2-1 4-3-0 2-1-0 0-2-0 0-0-0 0-1-0 2-0-0 DNP DNP DNP DNP DNP 2-0-0	BROEKHOFF, 3-0-0 7-1-1 0-2-2 3-1-1 14-5-2 2-2-1 2-1-1 2-2-0 5-2-0 9-2-0 17-8-1 7-2-4 5-1-1 3-0-0 0-3-0 0-3-0 0-2-0	
at Ball State at #6/4 North Carolina IU-SOUTH BEND at #2/2 Michigan State at Georgia Southern vs Troy vs Arkansas-Fort Smith at #23/20 Butler at #5/5 Purdue TOLEDO CONCORDIA (WIS.) at IPFW at Akron MILWAUKEE GREEN BAY at Detroit at Wright State	11/13/09 11/15/09 11/12/09 11/22/09 11/22/09 11/28/09 11/29/09 12/5/09 12/5/09 12/12/09 12/12/09 12/12/09 12/12/09 12/27/09 12/27/09 12/231/09 01/02/10 01/08/10 1/10/10	78-88 77-88 78-56 60-90 97-89 64-80 86-74 67-84 62-86 81-49 83-57 72-75 57-77 55-54 58-64 67-77 57-59	L W L W L L W L L W L L L L L	KURTH,TOMM 0-1-5 3-0-0 3-1-0 0-1-1 0-0-0 0-2-2 DNP 6-1-2 3-0-2 4-4-2 0-3-4 3-6-1 0-1-0 0-2-2 2-1-1 3-4-1 5-2-3	KENNEY,MAT 2-2-2 8-3-3 0-2-1 0-2-2 2-1-2 11-0-2 2-3-7 3-1-0 9-3-2 5-3-2 0-1-4 2-2-1 7-1-1 10-2-2 0-0-2 5-2-4 3-3-3	WOOD,BRAND 25-5-2 30-1-0 12-3-0 24-2-0 39-9-3 19-4-0 12-7-3 7-1-2 21-9-1 13-5-6 21-6-6 23-6-1 18-5-0 22-5-2 18-8-1 13-2-3 6-5-5	HALVORSEN, 0-0-0 DNP 2-0-0 DNP 1-0-2 DNP 0-0-0 1-2-0 4-0-1 0-2-2 DNP 1-0-0 DNP 1-0-0 DNP DNP DNP DNP	MILOSEVIC, DNP 0-0-0 0-1-2 0-1-0 3-2-1 4-3-0 2-1-0 0-2-0 0-0-0 0-1-0 2-0-0 DNP DNP DNP DNP DNP DNP DNP DNP	BROEKHOFF, 3-0-0 7-1-1 0-2-2 3-1-1 14-5-2 2-2-1 2-1-1 2-2-0 5-2-0 9-2-0 17-8-1 7-2-4 5-1-1 3-0-0 0-3-0 0-3-0 0-2-0 5-2-1	
at Ball State at #6/4 North Carolina IU-SOUTH BEND at #2/2 Michigan State at Georgia Southern vs Troy vs Arkansas-Fort Smith at #23/20 Butler at #5/5 Purdue TOLEDO CONCORDIA (WIS.) at IPFW at Akron MILWAUKEE GREEN BAY at Detroit at Wright State YOUNGSTOWN STATE	11/13/09 11/15/09 11/12/09 11/22/09 11/22/09 11/28/09 11/29/09 12/5/09 12/5/09 12/12/09 12/12/09 12/12/09 12/12/09 12/22/09 12/27/09 12/27/09 12/27/09 12/27/09 12/27/09 12/27/09 12/27/09 12/27/09 12/27/09 12/27/09 12/27/09 12/27/09 12/27/09 12/27/09 12/27/09 12/27/09 12/27/09 12/27/09 12/12/10 01/08/10 01/08/10 01/10/10 01/10/10 01/12/10	78-88 77-88 78-56 60-90 97-89 64-80 86-74 67-84 62-86 81-49 83-57 72-75 57-77 55-54 58-64 67-77 57-59 70-66	L W W U W U U W U L U W U L U W	KURTH,TOMM 0-1-5 3-0-0 3-1-0 0-1-1 0-0-0 0-2-2 DNP 6-1-2 3-0-2 4-4-2 0-3-4 3-6-1 0-1-0 0-2-2 2-1-1 3-4-1 5-2-3 3-3-1	KENNEY,MAT 2-2-2 8-3-3 0-2-1 0-2-2 2-1-2 11-0-2 2-3-7 3-1-0 9-3-2 5-3-2 0-1-4 2-2-1 7-1-1 10-2-2 0-0-2 5-2-4 3-3-3 0-0-0	WOOD,BRAND 25-5-2 30-1-0 12-3-0 24-2-0 39-9-3 19-4-0 12-7-3 7-1-2 21-9-1 13-5-6 21-6-6 23-6-1 18-5-0 22-5-2 18-8-1 13-2-3 6-5-5 20-6-6	HALVORSEN, 0-0-0 DNP 2-0-0 DNP 1-0-2 DNP 0-0-0 1-2-0 4-0-1 0-2-2 DNP 1-0-0 DNP 1-0-0 DNP DNP DNP DNP DNP	MILOSEVIC, DNP 0-0-0 0-1-2 0-1-0 3-2-1 4-3-0 2-1-0 0-2-0 0-2-0 0-1-0 2-0-0 DNP DNP DNP DNP DNP 2-0-0 DNP 2-0-0 DNP	BROEKHOFF, 3-0-0 7-1-1 0-2-2 3-1-1 14-5-2 2-2-1 2-1-1 2-2-0 5-2-0 9-2-0 17-8-1 7-2-4 5-1-1 3-0-0 0-3-0 0-2-0 5-2-1 3-5-1	
at Ball State at #6/4 North Carolina IU-SOUTH BEND at #2/2 Michigan State at Georgia Southern vs Troy vs Arkansas-Fort Smith at #23/20 Butler at #5/5 Purdue TOLEDO CONCORDIA (WIS.) at IPFW at Akron MILWAUKEE GREEN BAY at Detroit at Wright State YOUNGSTOWN STATE CLEVELAND STATE	11/13/09 11/15/09 11/15/09 11/22/09 11/22/09 11/28/09 11/29/09 12/5/09 12/09/09 12/12/09 12/12/09 12/22/09 12/27/09 12/10/01 01/02/10 01/02/10 01/14/10 01/14/10	78-88 77-88 78-56 60-90 97-89 64-80 86-74 62-86 81-49 83-57 72-75 57-77 55-54 58-64 67-77 57-59 70-66 78-71	L W W U W U L W W L L U W W U U U W W W	KURTH,TOMM 0-1-5 3-0-0 3-1-0 0-1-1 0-0-0 0-2-2 DNP 6-1-2 3-0-2 4-4-2 0-3-4 3-6-1 0-1-0 0-2-2 2-1-1 3-4-1 3-4-1 5-2-3 3-3-1 3-3-5	KENNEY,MAT 2-2-2 8-3-3 0-2-1 0-2-2 2-1-2 11-0-2 2-3-7 3-1-0 9-3-2 5-3-2 0-1-4 2-2-1 7-1-1 10-2-2 0-0-2 5-2-4 3-3-3 0-0-0 0-1-2	WOOD,BRAND 25-5-2 30-1-0 12-3-0 24-2-0 39-9-3 19-4-0 12-7-3 7-1-2 21-9-1 13-5-6 21-6-6 23-6-1 18-5-0 22-5-2 18-8-1 13-2-3 6-5-5 20-6-6 17-4-2	HALVORSEN, 0-0-0 DNP 2-0-0 DNP 1-0-2 DNP 0-0-0 1-2-0 4-0-1 0-2-2 DNP 1-0-0 DNP 1-0-0 DNP DNP DNP DNP DNP DNP	MILOSEVIC, DNP 0-0-0 0-1-2 0-1-0 3-2-1 4-3-0 2-1-0 0-2-0 0-0-0 0-1-0 2-0-0 DNP DNP DNP DNP DNP DNP DNP DNP DNP DNP	BROEKHOFF, 3-0-0 7-1-1 0-2-2 3-1-1 14-5-2 2-2-1 2-1-1 2-2-0 5-2-0 9-2-0 17-8-1 7-2-4 5-1-1 3-0-0 0-3-0 0-2-0 5-2-1 3-5-1 13-8-3	
at Ball State at #6/4 North Carolina IU-SOUTH BEND at #2/2 Michigan State at Georgia Southern vs Troy vs Arkansas-Fort Smith at #23/20 Butler at #5/5 Purdue TOLEDO CONCORDIA (WIS.) at IPFW at Akron MILWAUKEE GREEN BAY at Detroit at Wright State YOUNGSTOWN STATE CLEVELAND STATE at UIC	11/13/09 11/15/09 11/15/09 11/22/09 11/22/09 11/28/09 11/29/09 12/5/09 12/09/09 12/12/09 12/12/09 12/12/09 12/27/09 12/27/09 12/27/09 12/27/09 12/27/09 12/27/09 12/21/0 01/08/10 01/16/10 01/16/10 01/21/10	78-88 77-88 78-56 60-90 97-89 64-80 86-74 67-84 62-86 81-49 83-57 72-75 57-77 55-54 58-64 67-77 57-59 70-66 78-71 64-58	L W W L W U L U W L L U W U U U U U W W W W	KURTH,TOMM 0-1-5 3-0-0 3-1-0 0-1-1 0-0-0 0-2-2 DNP 6-1-2 3-0-2 4-4-2 0-3-4 3-6-1 0-1-0 0-2-2 2-1-1 3-4-1 5-2-3 3-3-1 3-3-5 0-1-1	KENNEY,MAT           2-2-2           8-3-3           0-2-1           0-2-2           2-1-2           11-0-2           2-3-7           3-1-0           9-3-2           5-3-2           0-1-4           2-2-1           7-1-1           10-2-2           0-0-2           5-2-4           3-3-3           0-00           0-1-2           0-0-1	WOOD,BRAND 25-5-2 30-1-0 12-3-0 24-2-0 39-9-3 19-4-0 12-7-3 7-1-2 21-9-1 13-5-6 21-6-6 23-6-1 18-5-0 22-5-2 18-8-1 13-2-3 6-5-5 20-6-6 17-4-2 16-2-0	HALVORSEN, 0-0-0 DNP 2-0-0 DNP 1-0-2 DNP 0-0-0 1-2-0 4-0-1 0-2-2 DNP 1-0-0 DNP DNP DNP DNP DNP DNP DNP DNP DNP DNP	MILOSEVIC, DNP 0-0-0 0-1-2 0-1-0 3-2-1 4-3-0 2-1-0 0-2-0 0-0-0 0-1-0 2-0-0 DNP DNP DNP DNP DNP DNP DNP DNP DNP DNP	BROEKHOFF, 3-0-0 7-1-1 0-2-2 3-1-1 14-5-2 2-2-1 2-1-1 2-2-0 5-2-0 9-2-0 17-8-1 7-2-4 5-1-1 3-0-0 0-3-0 0-2-0 5-2-1 3-5-1 13-8-3 4-9-0	
at Ball State at #6/4 North Carolina IU-SOUTH BEND at #2/2 Michigan State at Georgia Southern vs Troy vs Arkansas-Fort Smith at #23/20 Butler at #5/5 Purdue TOLEDO CONCORDIA (WIS.) at IPFW at Akron MILWAUKEE GREEN BAY at Detroit at Wright State YOUNGSTOWN STATE CLEVELAND STATE at UIC at Loyola	11/13/09 11/15/09 11/15/09 11/22/09 11/22/09 11/29/09 12/5/09 12/09/09 12/12/09 12/12/09 12/12/09 12/27/09 12/27/09 12/27/09 12/27/09 12/27/09 12/27/09 12/21/10 01/16/10 01/21/10 01/23/10	78-88 77-88 78-56 60-90 97-89 64-80 86-74 67-84 62-86 81-49 83-57 72-75 57-77 55-54 58-64 67-77 57-59 70-66 78-71 64-58 86-67	L W L W L L W W L L W W U L L W W W W W	KURTH,TOMM 0-1-5 3-0-0 3-1-0 0-1-1 0-0-0 0-2-2 DNP 6-1-2 3-0-2 4-4-2 0-3-4 3-6-1 0-1-0 0-2-2 2-1-1 3-4-1 5-2-3 3-3-1 3-3-5 0-1-1 0-1-2	KENNEY,MAT           2-2-2           8-3-3           0-2-1           0-2-2           2-1-2           11-0-2           2-3-7           3-1-0           9-3-2           5-3-2           0-1-4           2-2-1           7-1-1           10-2-2           0-0-2           5-2-4           3-3-3           0-0-0           0-1-2           0-0-1           5-0-1	WOOD,BRAND 25-5-2 30-1-0 12-3-0 24-2-0 39-9-3 19-4-0 12-7-3 7-1-2 21-9-1 13-5-6 21-6-6 23-6-1 18-5-0 22-5-2 18-8-1 13-2-3 6-5-5 20-6-6 17-4-2 16-2-0 14-6-4	HALVORSEN, 0-0-0 DNP 2-0-0 DNP 1-0-2 DNP 0-0-0 1-2-0 4-0-1 0-2-2 DNP 1-0-0 DNP DNP DNP DNP DNP DNP DNP DNP DNP DNP	MILOSEVIC, DNP 0-0-0 0-1-2 0-1-0 3-2-1 4-3-0 2-1-0 0-2-0 0-0-0 0-1-0 2-0-0 DNP DNP DNP DNP DNP DNP DNP DNP DNP DNP	BROEKHOFF, 3-0-0 7-1-1 0-2-2 3-1-1 14-5-2 2-2-1 2-1-1 2-2-0 5-2-0 9-2-0 17-8-1 7-2-4 5-1-1 3-0-0 0-3-0 0-2-0 5-2-1 3-5-1 13-8-3 4-9-0 20-3-0	
at Ball State at #6/4 North Carolina IU-SOUTH BEND at #2/2 Michigan State at Georgia Southern vs Troy vs Arkansas-Fort Smith at #23/20 Butler at #5/5 Purdue TOLEDO CONCORDIA (WIS.) at IPFW at Akron MILWAUKEE GREEN BAY at Detroit at Wright State YOUNGSTOWN STATE CLEVELAND STATE CLEVELAND STATE at UIC at Loyola at Milwaukee	11/13/09 11/15/09 11/15/09 11/22/09 11/22/09 11/29/09 12/5/09 12/12/09/09 12/12/09 12/12/09 12/12/09 12/27/09 12/27/09 12/27/09 12/27/09 12/27/09 01/02/10 01/16/10 01/121/10 01/23/10 01/29/10	78-88 77-88 78-56 60-90 97-89 64-80 86-74 62-86 81-49 83-57 72-75 57-77 55-54 58-64 67-77 57-59 70-66 78-71 64-58 86-67 82-85	L L W L L W U L L W W L L W W L L W W L L L W W L L L W W U L L L W W W L L L W W W L L L W W W L L L W W W L L W W W L L W W W L L W W W L L W W W L L W W W L W L W W W L W L W W W L W W W L W W W W L W W W W L W W W W L W W W W W L W W W W W W L W	KURTH,TOMM 0-1-5 3-0-0 3-1-0 0-1-1 0-0-0 0-2-2 DNP 6-1-2 3-0-2 4-4-2 0-3-4 3-6-1 0-1-0 0-2-2 2-1-1 3-4-1 5-2-3 3-3-5 0-1-1 0-1-2 0-1-3	KENNEY,MAT 2-2-2 8-3-3 0-2-1 0-2-2 2-1-2 11-0-2 2-3-7 3-1-0 9-3-2 5-3-2 0-1-4 2-2-1 7-1-1 10-2-2 0-0-2 5-2-4 3-3-3 0-0-0 0-1-2 0-1-2 0-0-1 5-0-1 9-4-3	WOOD,BRAND 25-5-2 30-1-0 12-3-0 24-2-0 39-9-3 19-4-0 12-7-3 7-1-2 21-9-1 13-5-6 21-6-6 23-6-1 18-5-0 22-5-2 18-8-1 13-2-3 6-5-5 20-6-6 17-4-2 16-2-0 14-6-4 12-8-6	HALVORSEN, 0-0-0 DNP 2-0-0 DNP 1-0-2 DNP 0-0-0 1-2-0 4-0-1 0-2-2 DNP 1-0-0 DNP DNP DNP DNP DNP DNP DNP DNP DNP DNP	MILOSEVIC, DNP 0-0-0 0-1-2 0-1-0 3-2-1 4-3-0 2-1-0 0-2-0 0-0-0 0-1-0 2-0-0 DNP DNP DNP DNP DNP DNP DNP DNP DNP DNP	BROEKHOFF, 3-0-0 7-1-1 0-2-2 3-1-1 14-5-2 2-2-1 2-1-1 2-2-0 5-2-0 9-2-0 17-8-1 7-2-4 5-1-1 3-0-0 0-3-0 0-3-0 0-2-0 5-2-1 3-5-1 13-8-3 4-9-0 20-3-0 8-5-1	
at Ball State at #6/4 North Carolina IU-SOUTH BEND at #2/2 Michigan State at Georgia Southern vs Troy vs Arkansas-Fort Smith at #23/20 Butler at #5/5 Purdue TOLEDO CONCORDIA (WIS.) at IPFW at Akron MILWAUKEE GREEN BAY at Detroit at Wright State YOUNGSTOWN STATE CLEVELAND STATE at UIC at Loyola at Milwaukee at Green Bay	11/13/09 11/15/09 11/15/09 11/12/09 11/22/09 11/29/09 12/5/09 12/09/09 12/12/09 12/12/09 12/12/09 12/12/09 12/27/09 12/27/09 12/27/09 12/27/09 01/02/10 01/08/10 1/10/10 01/14/10 01/12/10 01/23/10 01/29/10 01/31/10	78-88 77-88 78-56 60-90 97-89 64-80 86-74 62-86 81-49 83-57 72-75 57-77 55-54 58-64 67-77 57-59 70-66 78-71 64-58 86-67 82-85 84-79	L W L W L W W L L W W U L L W W W W W U L W W W W	KURTH,TOMM 0-1-5 3-0-0 3-1-0 0-1-1 0-0-0 0-2-2 DNP 6-1-2 3-0-2 4-4-2 0-3-4 3-6-1 0-1-0 0-2-2 2-1-1 3-6-1 0-1-0 0-2-2 2-1-1 3-4-1 5-2-3 3-3-1 3-3-5 0-1-1 0-1-2 0-1-3 6-3-1	KENNEY,MAT 2-2-2 8-3-3 0-2-1 0-2-2 2-1-2 11-0-2 2-3-7 3-1-0 9-3-2 5-3-2 0-1-4 2-2-1 7-1-1 10-2-2 0-0-2 5-2-4 3-3-3 0-0-0 0-1-2 0-0-1 5-0-1 9-4-3 11-2-4	WOOD,BRAND 25-5-2 30-1-0 12-3-0 24-2-0 39-9-3 19-4-0 12-7-3 7-1-2 21-9-1 13-5-6 21-6-6 21-6-6 23-6-1 18-5-0 22-5-2 18-8-1 13-2-3 6-5-5 20-6-6 17-4-2 16-2-0 14-6-4 12-8-6 26-4-2	HALVORSEN, 0-0-0 DNP 2-0-0 DNP 1-0-2 DNP 0-0-0 1-2-0 4-0-1 0-2-2 DNP 1-0-0 DNP 1-0-0 DNP DNP DNP DNP DNP DNP DNP DNP DNP DNP	MILOSEVIC, DNP 0-0-0 0-1-2 0-1-0 3-2-1 4-3-0 2-1-0 0-2-0 0-0-0 0-1-0 2-0-0 DNP DNP DNP DNP DNP 2-0-0 DNP DNP DNP DNP DNP DNP 0-0-0 DNP DNP DNP DNP DNP DNP DNP DNP DNP DNP	BROEKHOFF, 3-0-0 7-1-1 0-2-2 3-1-1 14-5-2 2-2-1 2-1-1 2-2-0 5-2-0 9-2-0 17-8-1 7-2-4 5-1-1 3-0-0 0-3-0 0-3-0 0-2-0 5-2-1 3-5-1 13-8-3 4-9-0 20-3-0 8-5-1 10-4-3	
at Ball State at #6/4 North Carolina IU-SOUTH BEND at #2/2 Michigan State at Georgia Southern vs Troy vs Arkansas-Fort Smith at #23/20 Butler at #5/5 Purdue TOLEDO CONCORDIA (WIS.) at IPFW at Akron MILWAUKEE GREEN BAY at Detroit at Wright State YOUNGSTOWN STATE CLEVELAND STATE CLEVELAND STATE at UIC at Loyola at Milwaukee	11/13/09 11/15/09 11/15/09 11/22/09 11/22/09 11/29/09 12/5/09 12/12/09/09 12/12/09 12/12/09 12/12/09 12/27/09 12/27/09 12/27/09 12/27/09 12/27/09 01/02/10 01/16/10 01/121/10 01/23/10 01/29/10	78-88 77-88 78-56 60-90 97-89 64-80 86-74 62-86 81-49 83-57 72-75 57-77 55-54 58-64 67-77 57-59 70-66 78-71 64-58 86-67 82-85	L L W L L W U L L W W L L W W L L W W L L L W W L L L W W U L L L W W W L L L W W W L L L W W W L L L W W W L L W W W L L W W W L L W W W L L W W W L L W W W L W L W W W L W L W W W L W W W L W W W W L W W W W L W W W W L W W W W W L W W W W W W L W	KURTH,TOMM 0-1-5 3-0-0 3-1-0 0-1-1 0-0-0 0-2-2 DNP 6-1-2 3-0-2 4-4-2 0-3-4 3-6-1 0-1-0 0-2-2 2-1-1 3-4-1 5-2-3 3-3-5 0-1-1 0-1-2 0-1-3	KENNEY,MAT 2-2-2 8-3-3 0-2-1 0-2-2 2-1-2 11-0-2 2-3-7 3-1-0 9-3-2 5-3-2 0-1-4 2-2-1 7-1-1 10-2-2 0-0-2 5-2-4 3-3-3 0-0-0 0-1-2 0-1-2 0-0-1 5-0-1 9-4-3	WOOD,BRAND 25-5-2 30-1-0 12-3-0 24-2-0 39-9-3 19-4-0 12-7-3 7-1-2 21-9-1 13-5-6 21-6-6 23-6-1 18-5-0 22-5-2 18-8-1 13-2-3 6-5-5 20-6-6 17-4-2 16-2-0 14-6-4 12-8-6	HALVORSEN, 0-0-0 DNP 2-0-0 DNP 1-0-2 DNP 0-0-0 1-2-0 4-0-1 0-2-2 DNP 1-0-0 DNP DNP DNP DNP DNP DNP DNP DNP DNP DNP	MILOSEVIC, DNP 0-0-0 0-1-2 0-1-0 3-2-1 4-3-0 2-1-0 0-2-0 0-0-0 0-1-0 2-0-0 DNP DNP DNP DNP DNP DNP DNP DNP DNP DNP	BROEKHOFF, 3-0-0 7-1-1 0-2-2 3-1-1 14-5-2 2-2-1 2-1-1 2-2-0 5-2-0 9-2-0 17-8-1 7-2-4 5-1-1 3-0-0 0-3-0 0-3-0 0-2-0 5-2-1 3-5-1 13-8-3 4-9-0 20-3-0 8-5-1	

#### Official Basketball Box Score -- Game Totals -- Final Statistics Valparaiso vs UIC 01/21/10 7:00 p.m. at UIC Pavilion (Chicago, IL)

#### Valparaiso 64 • 9-11, 4-4

			Total	3-Ptr		Re	boun	ds							
##	Player		FG-FGA	FG-FGA	FT-FTA	Off	Def	Tot	PF	TP	Α	то	Blk	Stl	Min
4	JOHNSON, Cory	f	2-5	0-1	5-6	6	6	12	2	9	4	6	1	1	32
1	ROGERS, Michael	g	4-7	2-3	1-2	1	3	4	2	11	0	0	0	1	23
10	McPHERSON, Brandon	g	3-6	0-2	4-6	2	3	5	1	10	2	1	0	2	29
20	KURTH, Tommy	g	0-4	0-2	0-0	1	0	1	1	0	1	3	0	0	24
32	WOOD, Brandon	g	5-17	1-5	5-6	0	2	2	1	16	0	2	0	1	32
14	LITTLE, Howard		3-7	1-3	7-9	3	1	4	3	14	2	1	0	3	26
23	KENNEY, Matt		0-2	0-2	0-1	0	0	0	0	0	1	0	0	0	8
45	BROEKHOFF, Ryan		0-4	0-3	4-4	4	5	9	2	4	0	1	0	1	17
5	WITT, Cameron		0-1	0-0	0-0	0	0	0	2	0	0	0	0	0	9
	Team					2	2	4							
	Totals		17-53	4-21	26-34	19	22	41	14	64	10	14	1	9	200
	FG % 1st Half: 12-33 36.4% FG % 1st Half: 3-16 18.8% FT % 1st Half: 6-9 66.7%	2r	nd half: 1	-20 25.0 -5 20.0 -25 80.0	0% Gar	ne:	17-53 4-21 26-34	1	2.1% 9.0% 6.5%						Deadball Rebounds 4

#### UIC 58 • 5-13, 1-7

			Total	3-Ptr		Re	boun	ds							
##	Player		FG-FGA	FG-FGA	FT-FTA	Off	Def	Tot	PF	TP	Α	то	Blk	Stl	Min
42	BIRTON, Brad	f	1-2	0-0	2-2	1	1	2	3	4	2	1	0	0	13
44	ROBBINS, K.C.	С	7-12	0-0	0-1	3	5	8	4	14	0	3	4	0	34
25	STEWART, Spencer	g	0-1	0-1	0-0	0	8	8	2	0	7	6	2	1	30
3	KREPS, Robo	g	1-6	1-4	6-10	2	1	3	3	9	0	1	0	1	35
31	BUCHANAN, Chris	g	4-8	2-6	1-2	2	0	2	2	11	0	1	1	1	28
14	GRAY, Corey		0-1	0-1	0-0	0	1	1	3	0	0	0	0	0	5
20	KELLEY, Anthony		0-0	0-0	0-0	0	0	0	0	0	0	0	0	0	1
22	HARRIS, Kris		0-2	0-2	0-0	0	0	0	2	0	0	1	0	0	3
23	NEELY, Zavion		2-9	0-1	1-2	1	2	3	2	5	3	1	0	0	19
33	BUTTELL, Jeremy		5-10	3-6	0-0	1	2	3	3	13	3	1	0	2	26
41	GREEN, Louis		1-2	0-0	0-0	1	0	1	1	2	0	0	0	0	6
	Team					1	1	2							
	Totals		21-53	6-21	10-17	12	21	33	25	58	15	15	7	5	200
	FG % 1st Half:10-2441.7%FG % 1st Half:2-1020.0%FT % 1st Half:4-666.7%	2r	nd half: 4	-29 37.9 -11 36.4 -11 54.9	4% Gar	me:	21-53 6-21 10-17	2	9.6% 8.6% 8.8%						Deadball Lebounds 5

Officials: Rick Hartzell, Lamar Simpson, Frank Spencer Technical fouls: Valparaiso-None. UIC-None. Attendance: 3475

Score by periods	1st	2nd	Total
Valparaiso	33	31	64
UIC	26	32	58

Last FG - VALPO 2nd-01:36, UIC 2nd-00:04. Largest lead - VALPO by 9 2nd-12:13, UIC by 2 1st-16:27.

	In	Off	2nd	Fast	
Points	Paint	T/O	Chance	Break	Bench
VALPO	26	15	13	9	18
UIC	24	8	13	4	20

Score tied - 3 times. Lead changed - 8 times.